







UNIVERSITY OF SOUTH ALABAMA BOARD OF TRUSTEES

Katherine Alexis Atkins (Secretary)

Chandra Brown Stewart

Scott A. Charlton, M.D.

E. Thomas Corcoran

Steven P. Furr, M.D.

William Ronald Graham

The Hon. Kay Ivey (Governor, State of Alabama)

Robert D. Jenkins III

Arlene Mitchell (Vice chair)

Lenus M. Perkins

James H. Shumock (Chair pro tempore)

The Hon. Kenneth O. Simon

Steven H. Stokes, M.D.

Margie Malone Tuckson

The Hon. Michael P. Windom

James A. Yance





The mission of the University of South Alabama is to make a difference in the lives of those we serve through promoting discovery, health and learning. At South, we strive to achieve this mission through the establishment of, and adherence to, five institutional strategic priorities: student access and success, enhancement of research and graduate education, global engagement, excellence in healthcare, and community engagement. Everything we do at South, including management of our financial resources, is done with these priorities in mind.

As the University continues to grow, it is through a sound financial position that our priorities can be accomplished. Despite the economic challenges of the past several years and the extraordinary pressure placed on the University by the COVID-19 pandemic crisis, the financial position of the University of South Alabama, as demonstrated in this financial report, remains extremely strong. This financial strength allows us to continue to serve the citizens of the state of Alabama, our region and beyond by providing top quality academic, research, healthcare and public service programs.

With a Fall 2021 enrollment of over 14,000, the academic profile of our students has never been stronger than it is right now and is a testament to the strength of our programs, the quality and dedication of our faculty and staff and the loyalty and spirit of our alumni. Similarly, USA Health continues its significant growth without sacrificing its dedication to the well-being of our patients.

While these continue to be unprecedented times in our country and University, we are fully open and operating in a normal manner, while adhering to full COVID protocols. Classes are back in-person, and football is at full capacity this fall. Our faculty, staff and students have demonstrated a dedication to our mission and to being a part of the solution to these problems.

Through these challenges, campus life is constantly being enhanced and improved as evidenced by an ever-increasing demand for on-campus student housing. More than 200 diverse student clubs and organizations engage students in campus life. Student leadership development is a continued area of focus in all areas of student life at the University, and the Office of Multicultural Student Affairs actively engages students in conversation and activities that encourage dialog among all students. The Office of Diversity, Equity and Inclusion is active in all aspects of campus life.

USA students also give back to the community. Hundreds participate in community-service activities throughout the year, such as the annual MLK Day of Service, which offers numerous opportunities to help.

This is an exciting time for the University of South Alabama. As we continue to strive to make South more vibrant, more involved and more global, I affirm to you that, in my role as Interim President, my focus and the focus of the entire University will be solidly fixed on these objectives and on our students.

John W. Smith, Ed.D.

Interim President







The Board of Trustees is the governing body of the University. The Board serves in a role of accountability to the citizens of Alabama for all matters of the University, including its financial resources. The Board consistently strives to help advance USA as a leader in education, research, healthcare and public service in Alabama, the region and internationally.

The Board of Trustees is committed to enhancing the success of the University of South Alabama and ensuring that our strategic direction and priorities are a focus in the achievement of the University mission. This can only be accomplished through the shared responsibility of all of the University constituencies.

The University continues to face numerous broad-based challenges, from the current pandemic health crisis to economic, workforce and other related issues. Through it all, the University remains financially strong and continues to grow and advance its mission in a fiscally responsible manner. My colleagues on the Board, along with Interim President Smith, and the University's dedicated and outstanding leadership team, faculty, staff and students will continue to work together in an effort to move USA forward.

We are the University of South Alabama. We are South!

Jimmy Shumock

Chair Pro Tempore, Board of Trustees University of South Alabama







I am pleased to present this annual financial report for the University of South Alabama for the year ended September 30, 2021. I am confident that the accompanying financial statements fairly present the financial position and results of operations of the University, including its Health System. It is the responsibility of University management to ensure that these financial statements, including management's discussion and analysis and the accompanying notes to the financial statements, are complete and fairly presented in accordance with U. S. generally accepted accounting principles.

The management of the University of South Alabama is responsible for the integrity and objectivity of the financial information presented in these statements. We believe that the University's system of internal accounting controls provides reasonable assurance that assets are protected and that all transactions and events are properly recorded. The Board of Trustees of the University, through the Audit Committee, monitors the financial and accounting operations of the University.

G. Scott Weldon

Vice President for Finance and Administration University of South Alabama







(A Component Unit of the State of Alabama)

Basic Financial Statements

September 30, 2021 and 2020

(With Independent Auditors' Report Thereon)

(A Component Unit of the State of Alabama)

Basic Financial Statements September 30, 2021 and 2020

Table of Contents

	Page
Management's Discussion and Analysis (Unaudited)	1
Independent Auditors' Report	14
Basic Financial Statements:	
Statements of Net Position – University of South Alabama, September 30, 2021 and 2020	16
Consolidated Statements of Financial Position – University of South Alabama Foundation, June 30, 2021 and 2020	17
Statements of Net Position – USA Research and Technology Corporation, September 30, 2021 and 2020	18
Statements of Net Position – University of South Alabama Health Care Authority, September 30, 2021 and 2020	19
Statements of Revenues, Expenses, and Changes in Net Position – University of South Alabama, Years ended September 30, 2021 and 2020	20
Consolidated Statement of Activities and Changes in Net Assets – University of South Alabama Foundation, Year ended June 30, 2021	21
Consolidated Statement of Activities and Changes in Net Assets – University of South Alabama Foundation, Year ended June 30, 2020	22
Statements of Revenues, Expenses, and Changes in Net Position – USA Research and Technology Corporation, Years ended September 30, 2021 and 2020	23
Statements of Revenues, Expenses, and Changes in Net Position – University of South Alabama Health Care Authority, Years ended September 30, 2021 and 2020	24
Statements of Cash Flows – University of South Alabama, Years ended September 30, 2021 and 2020	25
Notes to Basic Financial Statements	27
Required Supplementary Information:	
Schedule of the University's Proportionate Share of the Net Pension Liability and Related Ratios (Unaudited)	85

(A Component Unit of the State of Alabama)

Basic Financial Statements September 30, 2021 and 2020

Table of Contents

	Page
Schedule of the University's Pension Contributions (Unaudited)	86
Schedule of the University's Proportionate Share of the Net OPEB Liability and Related Ratios (Unaudited)	87
Schedule of the University's OPEB Contributions (Unaudited)	88
Notes to Required Supplementary Schedules (Unaudited)	89

(A Component Unit of the State of Alabama)

Management's Discussion and Analysis (Unaudited)

September 30, 2021 and 2020

Introduction

The following discussion presents an overview of the financial position and financial activities of the University of South Alabama (the University), including the University of South Alabama Health System (USA Health), a division of the University, at September 30, 2021 and 2020, and for the years then ended. This discussion has been prepared by University management and should be read in conjunction with the financial statements and notes thereto, which follow.

The basic financial statements of the University consist of the University and its component units. The financial position and results of operations of the component units either are blended with the University's financial position and results of operations or are discretely presented. The treatment of each component unit is governed by pronouncements issued by the Governmental Accounting Standards Board (GASB). As more fully described in note 1 to the basic financial statements, the University of South Alabama Professional Liability Trust Fund, the University of South Alabama General Liability Trust Fund and USA HealthCare Management, LLC are reported as blended component units. The University of South Alabama Foundation, the USA Research and Technology Corporation and the University of South Alabama Health Care Authority are discretely presented.

Financial Highlights

At September 30, 2021 and 2020, the University had total assets and deferred outflows of \$1,932,363,000 and \$1,610,872,000, respectively; total liabilities and deferred inflows of \$1,590,053,000 and \$1,394,594,000, respectively; and net position of \$342,310,000 and \$216,278,000, respectively.

The University has experienced a significant growth in its health care operations over the past several years incurring increases in net patient service revenues of \$68,247,000, or 12%, between 2020 and 2021 and \$62,635,000, or 13%, between 2019 and 2020. Due to improved operational performance by both the University and USA Health along with significant market growth, there was a notable increase in cash and investment balances between 2020 and 2021, increasing by \$89,871,000, or 15% to \$699,693,000 at September 30, 2021.

An overview of each statement is presented herein along with financial analysis of the transactions impacting each statement. Where appropriate, comparative financial information is presented to assist in the understanding of this analysis.

Analysis of Financial Position and Results of Operations

Statements of Net Position

The statements of net position present the assets, deferred outflows, liabilities, deferred inflows and net position of the University at September 30, 2021 and 2020. Net position is displayed in three parts: net investment in capital assets, restricted and unrestricted. Restricted net position may be either expendable or nonexpendable and is the net position that is restricted by law or external donors. Unrestricted net position is generally designated by management for specific purposes, and is available for use by the University to meet current expenses for any purpose. The statements of net position, along with all of the University's basic financial statements, are prepared under the economic resources measurement focus and the accrual basis of accounting, whereby revenues are recognized when earned and expenses are recognized when incurred by the University, regardless of when cash is exchanged.

(A Component Unit of the State of Alabama)

Management's Discussion and Analysis (Unaudited)

September 30, 2021 and 2020

Assets included in the statements of net position are classified as current or noncurrent. Current assets consist primarily of cash and cash equivalents, investments and net patient receivables. Of these amounts, cash and cash equivalents, investments and net patient receivables comprise approximately 57%, 14% and 15%, respectively, of current assets at September 30, 2021. Noncurrent assets consist primarily of restricted cash and cash equivalents, restricted investments and capital assets.

The condensed schedules of net position at September 30, 2021, 2020 and 2019 follow (in thousands):

Condensed Schedules of Net Position

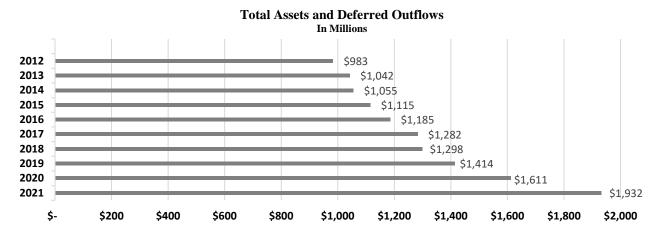
		2021	2020	2019
Assets:				
Current	\$	363,476	355,235	224,156
Capital assets, net		841,811	818,084	759,801
Other noncurrent	_	448,536	341,027	338,985
Total assets		1,653,823	1,514,346	1,322,942
Deferred outflows	_	278,540	96,526	91,038
Total assets and deferred outflows		1,932,363	1,610,872	1,413,980
Liabilities:				
Current		241,038	253,028	172,847
Noncurrent	_	1,125,784	927,735	1,053,095
Total liabilities		1,366,822	1,180,763	1,225,942
Deferred inflows	_	223,231	213,831	95,913
Total liabilities and deferred inflows		1,590,053	1,394,594	1,321,855
Net position:				
Net investment in capital assets		402,125	377,602	354,556
Restricted, nonexpendable		108,116	63,623	59,378
Restricted, expendable		69,527	82,912	69,139
Unrestricted deficit	_	(237,458)	(307,859)	(390,948)
Total net position	\$	342,310	216,278	92,125

(A Component Unit of the State of Alabama)

Management's Discussion and Analysis (Unaudited)

September 30, 2021 and 2020

Total assets and deferred outflows of the University as of September 30 is as follows:



Net position represents the residual interest in the University's assets and deferred outflows after liabilities and deferred inflows are deducted. Net position is classified into one of four categories:

Net investment in capital assets represents the University's capital assets less accumulated depreciation and outstanding principal balances of the debt attributable to the acquisition, construction, or improvement of those assets.

Restricted nonexpendable net position consists primarily of the University's permanent endowment funds. In accordance with the policies of the University, the earnings from these funds may be expended, but the corpus may not be expended and must remain intact with the University in perpetuity.

Restricted expendable net position is subject to externally imposed restrictions governing their use. The funds are restricted primarily for debt service, capital projects, student loans and scholarship purposes.

Unrestricted net position represents amounts not invested in capital assets or not subject to externally imposed stipulations. Even though these funds are not legally restricted, the majority of the University's unrestricted net position has been internally designated for various projects, all supporting the mission of the University. Unrestricted net position includes funds for various academic and research programs, auxiliary operations (including student housing and dining services), student programs, capital projects and general operations. Also included in unrestricted net position at September 30, 2021 and 2020 is the impact of the net pension liability recorded pursuant to the requirements of GASB Statement No. 68 and the impact of the net OPEB liability recorded pursuant to the requirements of GASB Statement No. 75.

(A Component Unit of the State of Alabama)

Management's Discussion and Analysis (Unaudited)
September 30, 2021 and 2020

Net position of the University as of September 30 is as follows:



All categories of restricted net position collectively increased by approximately \$31,108,000 between September 30, 2021 and 2020, primarily due to the addition of restricted gifts to the University and investment earnings on those gifts. Unrestricted net position increased from \$(307,859,000) to \$(237,458,000) between September 30, 2021 and 2020. A summary of unrestricted net position at September 30, 2021 and 2020 is summarized as follows (in thousands):

	 2021	2020
Unrestricted net position related to net pension liability	\$ (287,984)	(291,297)
Unrestricted net position related to net OPEB liability	(235,072)	(234,739)
Unrestricted net position related to other activity	 285,598	218,177
Unrestricted net position	\$ (237,458)	(307,859)

Statements of Revenues, Expenses, and Changes in Net Position

Changes in total University net position are based on the activity presented in the statements of revenues, expenses, and changes in net position. The purpose of this statement is to present the changes in net position resulting from operating and nonoperating revenues earned by the University, and operating and nonoperating expenses incurred by the University, as well as any other revenues, expenses, gains, and losses earned or incurred by the University.

Generally, operating revenues have the characteristics of exchange transactions and are received or accrued for providing goods and services to the various customers and constituencies of the University. These include patient service revenues (net of provision for bad debts), tuition and fees (net of scholarship allowances), most noncapital grants and contracts, revenues from auxiliary activities and sales and services of educational

4 (Continued)

2021

2020

(A Component Unit of the State of Alabama)

Management's Discussion and Analysis (Unaudited)

September 30, 2021 and 2020

activities (primarily athletic activities). Operating expenses are those expenses paid or incurred to acquire or produce the goods and services provided in return for the operating revenues, and to carry out the mission of the University.

Nonoperating revenues have the characteristics of nonexchange transactions because generally no goods or services are provided. Such transactions include investment income, state appropriations, gifts and other contributions. State appropriations are required by GASB to be classified as nonoperating revenues. Nonoperating expenses are those expenses required in the operation and administration of the University, but not directly incurred to acquire or produce the goods and services provided in return for operating revenues. Such nonoperating expenses include interest on the University's indebtedness, losses related to the disposition of capital assets, transfers to affiliates to fund operations and transfers to intergovernmental agencies related to medical expenditures.

The condensed schedules of revenues, expenses, and changes in net position for the years ended September 30, 2021, 2020 and 2019 follow (in thousands):

Condensed Schedules of Revenues, Expenses, and Changes in Net Position

	 2021	2020	2019
Operating revenues:			
Tuition and fees, net	\$ 128,040	129,644	139,871
Patient service revenues, net	622,678	554,431	491,796
Federal, state and private grants and contracts	44,589	39,668	36,647
Other	 65,388	58,949	62,527
	 860,695	782,692	730,841
Operating expenses:			
Salaries and benefits	554,587	491,791	495,123
Supplies and other services	338,512	285,289	268,416
Other	 97,399	81,216	79,492
	 990,498	858,296	843,031
Operating loss	 (129,803)	(75,604)	(112,190)
Nonoperating revenues and expenses:			
State appropriations	126,481	123,063	115,209
Net investment income	54,294	23,378	8,203
Other, net	 61,611	41,274	25,189
Net nonoperating revenues	 242,386	187,715	148,601
Income before capital contributions and			
grants and additions to endowment	112,583	112,111	36,411

(A Component Unit of the State of Alabama)

Management's Discussion and Analysis (Unaudited)

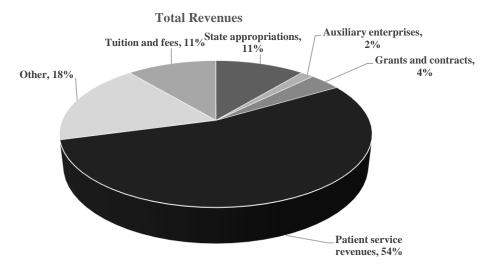
September 30, 2021 and 2020

Condensed Schedules of Revenues, Expenses, and Changes in Net Position

	2021	2020	2019
Capital contributions and grants and additions to endowment	13,449	12,042	20,316
Increase in net position	126,032	124,153	56,727
Beginning net position	216,278	92,125	35,398
Ending net position	\$ 342,310	216,278	92,125

Approximately 54% and 55% of total revenues of the University were net patient service revenues in 2021 and 2020, respectively. Excluding patient service revenues, tuition and fees charged to students represent the largest component of total University revenues, approximately 11% and 13% of total revenues in 2021 and 2020, respectively. In both 2021 and 2020, state appropriations and grants and contracts (federal, state and private) represented approximately 15% of total revenues.

A summary of University revenues for the year ended September 30, 2021 is presented as follows:

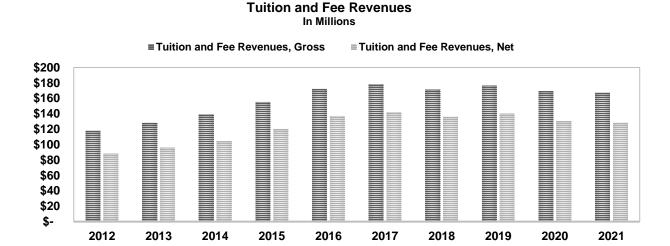


(A Component Unit of the State of Alabama)

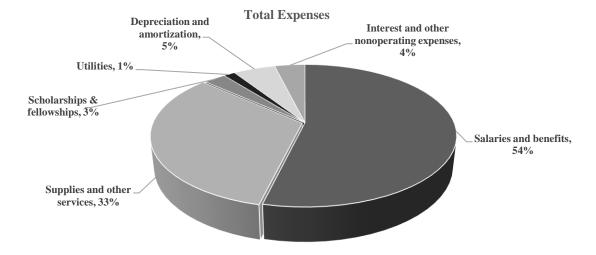
Management's Discussion and Analysis (Unaudited)

September 30, 2021 and 2020

Tuition revenues have generally remained steady in recent years. A decline in enrollment coupled with increases in tuition rates have caused tuition revenues to remain relatively flat. Tuition and fees, gross and net of scholarship allowances, for the past ten fiscal years are as follows:



University expenses are presented using their natural expense classifications. A summary of University expenses for the year ended September 30, 2021 is presented as follows:



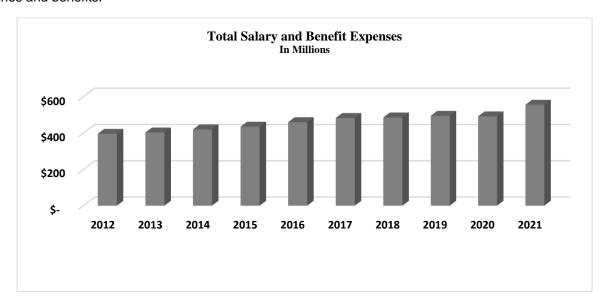
(A Component Unit of the State of Alabama)

Management's Discussion and Analysis (Unaudited)

September 30, 2021 and 2020

Functional classifications represent expenses categorized based on the function within the University. Such University functions include instruction, research, public service, academic support, student services, institutional support, operation and maintenance of plant and scholarships. Expenses related to auxiliary enterprise activities, USA Health and depreciation and amortization are presented separately. Functional expense information is presented in note 17 to the basic financial statements.

In 2021 and 2020, respectively, approximately 54% and 57% of the University's total operating expenses were salaries and benefits.



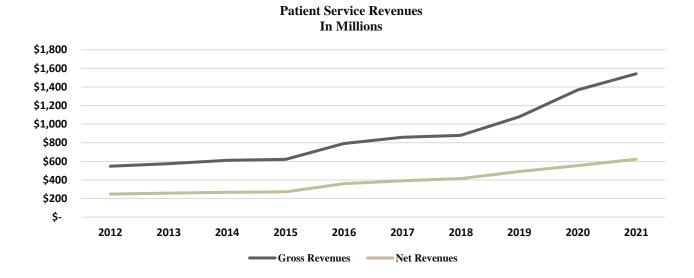
For the years ended September 30, 2021 and 2020, the University reported operating losses of approximately \$129,803,000 and \$75,604,000, respectively. Operating losses are offset partially by state appropriations, which, as mentioned earlier, are reported as nonoperating revenues. After considering all nonoperating revenues and expenses, the total change in net position was approximately \$126,032,000 and \$124,153,000 for the years ended September 30, 2021 and 2020, respectively.

(A Component Unit of the State of Alabama)

Management's Discussion and Analysis (Unaudited)

September 30, 2021 and 2020

USA Health represents a significant portion of total University revenues. Operating patient service revenues, gross and net, for the last ten fiscal years are presented as follows:



Statements of Cash Flows

The statements of cash flows present information related to cash flows of the University. The statements present cash flows by category: operating activities, noncapital financing activities, capital and related financing activities and investing activities. The net cash provided to, or used by, the University is presented by category.

Capital Assets and Debt Administration

Total capital asset additions for the University were approximately \$79,103,000 and \$110,120,000 in 2021 and 2020, respectively. Significant construction projects that remain in progress at September 30, 2021 include University Commons Clinic, Freestanding Emergency Room, Supply Warehouse, the Transportation building, Campus Storm Shelter and major upgrades of infrastructure on the University's main campus. Major projects completed and placed into service in fiscal year 2021 include the Medical Simulation Lab Building, Mitchell Center renovations, Baseball Clubhouse, Hancock Whitney Stadium and MacQueen Alumni Center. At September 30, 2021, the University had outstanding commitments of approximately \$28,969,000 for various capital projects. Additional information regarding the University's capital assets is included in note 5.

In December 2019, the University refinanced the Series 2010 Bond with the University Facilities Revenue Bond, Series 2019-C, with a face value of \$19,086,000. In February 2020, the University issued a new University Facilities Revenue Bond, Series 2020, with a face value of \$37,005,000. The proceeds, along with internal contributions from the University, are financing the transportation building, supply warehouse and certain USA Health facilities. In March 2021, the University issued a new University Facilities Revenue Bond, Series 2021, with a face value of \$40,555,000. The proceeds, along with internal contributions from the University, are financing USA Health facilities and transportation infrastructure. In July 2021, the University refinanced the Series 2012-A Bond with the University Facilities Revenue Bond, Series 2021-B, with a face

(A Component Unit of the State of Alabama)

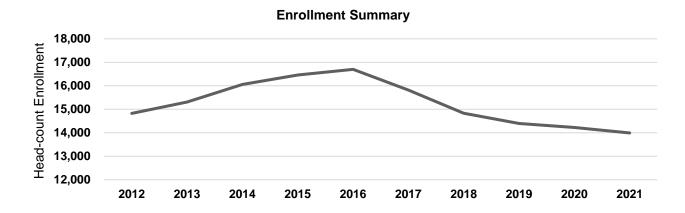
Management's Discussion and Analysis (Unaudited)
September 30, 2021 and 2020

value of \$15,387,000. The terms for Bonds 2016-B, 2016-C and 2016-D were revised in September 2021 to address the removal of the LIBOR rate to be replaced by the ISDA-based replacement index after year ended September 30, 2021. The dates by which the Lender may cause all of the outstanding principal on such bonds to mature and become due and payable by the University were extended 5 years for each bond.

The University's bond credit rating is A1 (Stable) as rated by Moody's Investors Service and A+ (Stable) as rated by Standard and Poor's Global Ratings. Neither rating changed during 2021 or 2020. Moody's Investors Service and Standard and Poor's Global Ratings affirmed their ratings in conjunction with their assessment of the Series 2020 and 2021 Bond issuances. Additional information regarding the University's debt is included in note 7.

Economic Outlook

While, tuition and fee rates per credit hour have increased over the past ten years, there have been declines in enrollment since 2016. The University experienced a decline in enrollment of approximately 1% from Fall 2019 to Fall 2020 and an additional decline of 2% between Fall 2020 and Fall 2021, with declines primarily resulting from a decrease in international student enrollment and a decrease in the number of returning students. The enrollment trend for the University between 2012 and 2021 is as follows:

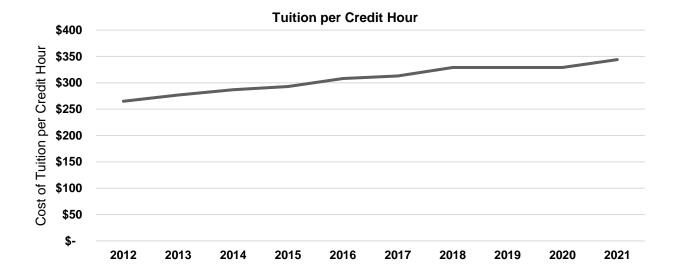


(A Component Unit of the State of Alabama)

Management's Discussion and Analysis (Unaudited)

September 30, 2021 and 2020

During the same period, in-state tuition per credit hour for in-person classes has increased by approximately 30%. Similar increases have been experienced in out-of-state tuition and College of Medicine tuition. Web tuition has decreased slightly during that period. The trend of in-state tuition per credit hour between 2012 and 2021 is as follows:



(A Component Unit of the State of Alabama)

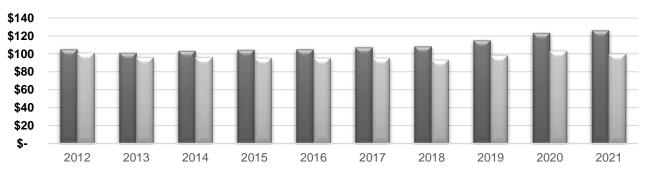
Management's Discussion and Analysis (Unaudited)

September 30, 2021 and 2020

A state appropriation in the amount of approximately \$121,564,000 and \$118,299,000 was authorized and received for the years ended September 30, 2021 and 2020, respectively. Additional appropriations of approximately \$4,017,000 and \$900,000 were received during fiscal year 2021 for advancement and technology, and certain academic and healthcare initiatives. An additional appropriation of approximately \$4,764,000 was received during fiscal year 2020 for advancement and technology, and certain healthcare initiatives. A state appropriation in the amount of approximately \$129,098,000, representing an increase of approximately 6.2%, has been authorized for the year ending September 30, 2022. While no announcement has been made, the University is aware that reductions in the 2022 appropriation are possible.

The ten-year trend of state appropriations for the University is as follows:





■State appropriations Actual

State appropriations Inflation Adjusted

(A Component Unit of the State of Alabama)

Management's Discussion and Analysis (Unaudited)

September 30, 2021 and 2020

In addition to state appropriations, the University is subject to declines in general economic and political conditions in the United States and, specifically, the State of Alabama. Weakening of the economy, as well as changes in federal and state funding policies, could potentially have a negative impact on the University's enrollment, extramural funding, endowment performance and health care operations.

During the second fiscal quarter of 2020, The United States was thrust into the midst of a pandemic health crisis related to the spread of the 2019 novel coronavirus, or COVID-19 (the "Crisis"). While the impact of the pandemic has been managed to date, the ultimate economic impact on the operations of the University could be significant both from an operational and financial standpoint.

As a result of the Crisis, the University moved the delivery of all instruction to an on-line format in March 2020 and required that students, where possible, vacate on-campus residence halls, resulting in a pro-rata refund of housing and dining fees. Additionally, all instruction for the 2020 May and summer terms was delivered online and residence halls remained largely closed. The University returned to modified in-person delivery of education for the 2020 fall semester and residence halls reopened at a lower capacity level. The University returned to normal operations for the Fall 2021 semester.

This Crisis also impacted the operations of USA Health, initially, as most elective procedures at USA University Hospital and USA Children's and Women's Hospital were postponed or canceled resulting in a decline in revenues. As of the end of fiscal 2020 and throughout fiscal year 2021, USA Health operations have returned to a normal level with minimum impact on the finances of USA Health.

Management has taken a number of actions to mitigate the anticipated declines in operations, including a reduction of operational expenses throughout the University, including USA Health. Additionally, the University has taken all necessary steps to ensure that the University takes full advantage of the Coronavirus Aid, Relief and Economic Security Act of 2020 (the "CARES Act"). As of September 30, 2021, the University (including USA Health) has been awarded \$93,064,000 in CARES Act, and other funding from federal and state sources for COVID-19 relief. Of this amount \$68,749,000 was awarded in the year-ended September 30, 2021 and \$24,315,000 was awarded in the year-ended September 30, 2020. Of the total amounts awarded \$58,249,000 and \$11,350,000 have been recognized as nonoperating revenue in the statements of revenues, expenses and changes in net position for the years ended September 30, 2021 and 2020, respectively.

Other than the issues presented above, University administration is not aware of any other currently known facts, decisions, or conditions that are expected to have a significant effect on the University's financial position or results of operations during fiscal year 2022 or beyond.

Requests for Information

These basic financial statements are designed to provide a general overview of the University of South Alabama and its component units' financial activities and to demonstrate the University's accountability. Questions concerning any of the information provided in this report or requests for additional information should be addressed to Polly Stokley; Senior Associate Vice President for Finance and Administration; University of South Alabama Administration Building Room 170; Mobile, Alabama 36688. These basic financial statements can be obtained from our website at

http://www.southalabama.edu/departments/financialaffairs/businessoffice/statements.html.



KPMG LLP Suite 1100 One Jackson Place 188 East Capitol Street Jackson, MS 39201-2127

Independent Auditors' Report

The Board of Trustees University of South Alabama:

Report on the Financial Statements

We have audited the accompanying financial statements of the business type activities and aggregate discretely presented component units of University of South Alabama, a component unit of the State of Alabama, (the University), as of and for the years ended September 30, 2021 and 2020, and the related notes to the financial statements, which collectively comprise the University's basic financial statements for the years then ended as listed in the table of contents.

Management's Responsibility for the Financial Statements

Management is responsible for the preparation and fair presentation of these financial statements in accordance with U.S. generally accepted accounting principles; this includes the design, implementation, and maintenance of internal control relevant to the preparation and fair presentation of financial statements that are free from material misstatement, whether due to fraud or error.

Auditors' Responsibility

Our responsibility is to express opinions on these financial statements based on our audits. We did not audit the financial statements of the University of South Alabama Foundation, which represent 92% and 93%, respectively, of total assets and 98% and 99%, respectively, of net assets or net position as of June 30, 2021 and 2020, and 67% and 49%, respectively, of total revenues, gains and other support for the years then ended of the discretely presented component units. Those statements were audited by other auditors whose report has been furnished to us, and our opinion, insofar as it relates to the amounts included for the University of South Alabama Foundation, is based solely on the report of the other auditors. We conducted our audits in accordance with auditing standards generally accepted in the United States of America and the standards applicable to financial audits contained in *Government Auditing Standards*, issued by the Comptroller General of the United States. Those standards require that we plan and perform the audit to obtain reasonable assurance about whether the financial statements are free from material misstatement. The financial statements of the University of South Alabama Foundation were not audited in accordance with *Government Auditing Standards*.

An audit involves performing procedures to obtain audit evidence about the amounts and disclosures in the financial statements. The procedures selected depend on the auditors' judgment, including the assessment of the risks of material misstatement of the financial statements, whether due to fraud or error. In making those risk assessments, the auditor considers internal control relevant to the entity's preparation and fair presentation of the financial statements in order to design audit procedures that are appropriate in the circumstances, but not for the purpose of expressing an opinion on the effectiveness of the entity's internal control. Accordingly, we express no such opinion. An audit also includes evaluating the appropriateness of accounting policies used and the reasonableness of significant accounting estimates made by management, as well as evaluating the overall presentation of the financial statements.

We believe that the audit evidence we have obtained is sufficient and appropriate to provide a basis for our audit opinion.



Opinions

In our opinion, based on our audit and the report of the other auditors, the financial statements referred to above present fairly, in all material respects, the respective financial position of the business type activities and the aggregate discretely presented component units of the University of South Alabama as of September 30, 2021 and 2020, and the respective changes in financial position and where applicable, cash flows thereof for the years then ended in accordance with U.S. generally accepted accounting principles.

Other Matters

U.S. generally accepted accounting principles require that the management's discussion and analysis on pages 1–13, the schedule of the University's proportionate share of the net pension liability and related ratios, schedule of the University's pension contributions, schedule of the University's proportionate share of the net OPEB liability and related ratios, and the schedule of the University's OPEB contributions on pages 85—88 be presented to supplement the basic financial statements. Such information, although not a part of the basic financial statements, is required by the Governmental Accounting Standards Board who considers it to be an essential part of financial reporting for placing the basic financial statements in an appropriate operational, economic, or historical context. We have applied certain limited procedures to the required supplementary information in accordance with auditing standards generally accepted in the United States of America, which consisted of inquiries of management about the methods of preparing the information and comparing the information for consistency with management's responses to our inquiries, the basic financial statements, and other knowledge we obtained during our audits of the basic financial statements. We do not express an opinion or provide any assurance on the information because the limited procedures do not provide us with sufficient evidence to express an opinion or provide any assurance.

Other Reporting Required by Government Auditing Standards

In accordance with *Government Auditing Standards*, we have also issued our report dated November 15, 2021 on our consideration of the University's internal control over financial reporting and on our tests of its compliance with certain provisions of laws, regulations, contracts, and grant agreements and other matters. The purpose of that report is solely to describe the scope of our testing of internal control over financial reporting and compliance and the results of that testing, and not to provide an opinion on the effectiveness of the University's internal control over financial reporting or on compliance. That report is an integral part of an audit performed in accordance with *Government Auditing Standards* in considering the University's internal control over financial reporting and compliance.



Jackson, Mississippi November 15, 2021

UNIVERSITY OF SOUTH ALABAMA (A Component Unit of the State of Alabama)

Statements of Net Position

September 30, 2021 and 2020

(In thousands)

	2021	2020
Current assets:		
Cash and cash equivalents	\$ 207,064	237,573
Investments	50,181	35,831
Patient receivables (net of allowance for doubtful accounts of \$84,639 in 2021		
and \$74,026 in 2020)	53,826	45,796
Accounts receivable, other	31,528	16,694
Notes receivable, net	6,839	7,321
Prepaid expenses, inventories, and other	14,038	12,020
Total current assets	363,476	355,235
Noncurrent assets:		
Restricted cash and cash equivalents	82,261	50,805
Restricted investments	298,144	265,620
Investments	62,043	19,993
Other noncurrent assets and accounts receivable	6,088	4,609
Capital assets, net	841,811	818,084
Total noncurrent assets	1,290,347	1,159,111
Total assets	1,653,823	1,514,346
Deferred outflows	278,540	96,526
Total assets and deferred outflows	1,932,363	1,610,872
Current liabilities:		
Accounts payable and accrued liabilities	109,769	113,363
Unrecognized revenues	91,715	101,731
Deposits	3,032	3,386
Current portion of other long-term liabilities	6,747	6,515
Current portion of long-term debt	29,775	28,033
Total current liabilities	241,038	253,028
Noncurrent liabilities:		
Long-term debt, less current portion	465,924	443,321
Net pension liability	315,591	294,615
Net other postemployment benefits liability	260,646	103,288
Other long-term liabilities, less current portion	83,623	86,511
Total noncurrent liabilities	1,125,784	927,735
Total liabilities	1,366,822	1,180,763
Deferred inflows	223,231	213,831
Total liabilities and deferred inflows	1,590,053	1,394,594
M 4 28		, , , , , , , , , , , , , , , , , , , ,
Net position:	400 405	077.000
Net investment in capital assets	402,125	377,602
Restricted, nonexpendable:	38,771	22 000
Scholarships Other	69,345	32,898
Restricted, expendable:	09,343	30,725
Scholarships	37,721	24,699
Other	31,806	58,213
Unrestricted deficit	(237,458)	(307,859)
	\$ 342,310	216,278
rotal net position	Ψ 342,310	210,210

UNIVERSITY OF SOUTH ALABAMA FOUNDATION

(Discretely Presented Component Unit of the University of South Alabama)

Consolidated Statements of Financial Position

June 30, 2021 and 2020

(In thousands)

Assets	 2021	2020
Cash and cash equivalents	\$ 1,490	2,633
Investments:		
Equity securities	238,006	157,457
Timber and mineral properties	171,385	168,063
Real estate	19,904	53,455
Other	5,809	5,811
Other assets	 448	453
Total assets	\$ 437,042	387,872
Liabilities and Net Assets		
Liabilities:		
Accounts payable	\$ 205	155
Other liabilities	 894	594
Total liabilities	 1,099	749
Net assets:		
Without donor restrictions	62,043	79,835
With donor restrictions	 373,900	307,288
Total net assets	 435,943	387,123
Total liabilities and net assets	\$ 437,042	387,872

USA RESEARCH AND TECHNOLOGY CORPORATION

(Discretely Presented Component Unit of the University of South Alabama)

Statements of Net Position

September 30, 2021 and 2020

(In thousands)

		2021	2020
Assets:			
Current assets: Unrestricted cash and cash equivalents Rent receivable Prepaid expenses and other current assets	\$	1,565 198 22	819 187 19
Total current assets		1,785	1,025
Noncurrent assets: Intangible assets, net Capital assets, net Total noncurrent assets		205 19,877 20,082	215 19,738 19,953
Deferred outflows		921	1,089
Total assets and deferred outflows		22,788	22,067
Liabilities: Current liabilities: Deposits, other current liabilities, and accrued expenses Unrecognized rent revenue Current portion of notes payable	_	323 431 1,342	202 353 7,950
Total current liabilities		2,096	8,505
Noncurrent liabilities: Notes payable, excluding current portion Total noncurrent liabilities Total liabilities	<u> </u>	19,379 19,379 21,475	12,531 12,531 21,036
Net position:			
Net investment in capital assets Unrestricted		282 1,031	555 476
Total net position	\$	1,313	1,031

UNIVERSITY OF SOUTH ALABAMA HEALTH CARE AUTHORITY

(Discretely Presented Component Unit of the University of South Alabama)

Statements of Net Position

September 30, 2021 and 2020

(In thousands)

	_	2021	2020
Assets:			
Current assets:			
Cash and cash equivalents	\$	3,524	2,576
Patient receivables (net of allowance for doubtful accounts of			
\$2,117 in 2021 and \$450 in 2020)		2,641	1,552
Inventories		74	32
Other current assets	_	2,199	614
Total current assets		8,438	4,774
Noncurrent assets:			
Capital assets	_	5,348	1,932
Total assets	_	13,786	6,706
Liabilities:			
Current liabilities:			
Accounts payable and accrued liabilities		3,923	2,258
Accrued salaries and wages		2,064	2,535
Unrecognized revenue		770	1,640
Current portion of capital lease obligations	_	14	19
Total current liabilities		6,771	6,452
Noncurrent liabilities:			
Other noncurrent liabilities		195	_
Capital lease obligations, less current portion	_	10	24
Total liabilities	_	6,976	6,476
Net position:			
Net investment in capital assets		5,165	1,889
Unrestricted (deficit)		1,645	(1,659)
Total net position	\$	6,810	230

UNIVERSITY OF SOUTH ALABAMA (A Component Unit of the State of Alabama)

Statements of Revenues, Expenses, and Changes in Net Position

Years ended September 30, 2021 and 2020

(In thousands)

		2021	2020
Operating revenues:			
Tuition and fees (net of scholarship allowances of \$39,392 in 2021 and \$38,995 in 2020)	\$	128,040	129,644
Patient service revenues (net of provision for bad debts of \$96,820 in 2021 and	Ψ	120,040	123,044
\$99,459 in 2020)		622,678	554,431
Federal grants and contracts		25,652	21,814
State grants and contracts		9,127	8,884
Private grants and contracts		9,810	8,970
Auxiliary enterprises (net of scholarship allowances of \$1,218 in 2021 and \$1,206		10.507	40.000
in 2020)		18,507	19,038
Other operating revenues	_	46,881	39,911
Total operating revenues		860,695	782,692
Operating expenses:			
Salaries and benefits		554,587	491,791
Supplies and other services Scholarships and fellowships		338,512 27,270	285,289 15,464
Utilities		15,144	15,404
Depreciation and amortization		54,985	50,237
Total operating expenses		990,498	858,296
Operating loss		(129,803)	(75,604)
Nonoperating revenues (expenses):			
State appropriations		126,481	123,063
Net investment income		54,294	23,378
Interest expense		(11,765)	(9,543)
Other nonoperating revenues		101,325	64,035
Other nonoperating expenses		(27,949)	(13,218)
Net nonoperating revenues		242,386	187,715
Income before capital contributions and grants and additions to endowment		112,583	112,111
Capital contributions and grants		5,555	6,631
Additions to endowment		7,894	5,411
Increase in net position		126,032	124,153
Net position:			
Beginning of year		216,278	92,125
End of year	\$	342,310	216,278

UNIVERSITY OF SOUTH ALABAMA FOUNDATION

(Discretely Presented Component Unit of the University of South Alabama)

Consolidated Statement of Activities and Changes in Net Assets

Year ended June 30, 2021

(In thousands)

Required match of donor contributions (11) 11 Interfund interest (165) 165 Other income 83 — Allocation of Brookley (16,773) 16,773 Net assets released from program restrictions 8,365 (8,365) Total revenues, gains, losses and	
investments \$ 5,204 56,052 61,7 Rents, royalties and timber sales 3,342 133 3,7 Interest and dividends 1,126 1,332 2,7 Gifts 1 511 511 Required match of donor contributions (11) 11 11 Interfund interest (165) 165 65 Other income 83 — 64 Allocation of Brookley (16,773) 16,773 16,773 Net assets released from program restrictions 8,365 (8,365) Total revenues, gains, losses and 8,365 (8,365)	
Rents, royalties and timber sales 3,342 133 3, Interest and dividends 1,126 1,332 2, Gifts 1 511 511 Required match of donor contributions (11) 11 11 Interfund interest (165) 165 65 Other income 83 — 83 — Allocation of Brookley (16,773) 16,773 16,773 Net assets released from program restrictions 8,365 (8,365) Total revenues, gains, losses and 8,365 (8,365)	256
Interest and dividends 1,126 1,332 2,6 Gifts 1 511 511 Required match of donor contributions (11) 11 11 Interfund interest (165) 165 165 Other income 83 — 4 Allocation of Brookley (16,773) 16,773 16,773 Net assets released from program restrictions 8,365 (8,365) Total revenues, gains, losses and 8,365 (8,365)	
Gifts 1 511 Required match of donor contributions (11) 11 Interfund interest (165) 165 Other income 83 — Allocation of Brookley (16,773) 16,773 Net assets released from program restrictions 8,365 (8,365) Total revenues, gains, losses and Total revenues, gains, losses and	
Required match of donor contributions (11) 11 Interfund interest (165) 165 Other income 83 — Allocation of Brookley (16,773) 16,773 Net assets released from program restrictions 8,365 (8,365) Total revenues, gains, losses and	1 30 512
Interfund interest (165) 165 Other income 83 — Allocation of Brookley (16,773) 16,773 Net assets released from program restrictions 8,365 (8,365) Total revenues, gains, losses and	
Other income 83 — Allocation of Brookley (16,773) 16,773 Net assets released from program 8,365 (8,365) Total revenues, gains, losses and	
Allocation of Brookley (16,773) 16,773 Net assets released from program 8,365 (8,365) Total revenues, gains, losses and	83
Net assets released from program 8,365 (8,365) Total revenues, gains, losses and	_
restrictions	
other support	784
Expenditures:	
Program services:	
· · · · · · · · · · · · · · · · · · ·	694
,	130
·	039
Total program service expenditures 10,863 — 10,8	863
Management and general 2,276 — 2,	276
	625
Depletion expense 4,157 — 4,	157
Depreciation expense 43	43
Total expenditures 18,964 18,	964
Change in net assets (17,792) 66,612 48,	320
Net assets – beginning of year 79,835 307,288 387,	123
Net assets – end of year \$ 62,043 373,900 435,	943

UNIVERSITY OF SOUTH ALABAMA FOUNDATION

(Discretely Presented Component Unit of the University of South Alabama)

Consolidated Statement of Activities and Changes in Net Assets

Year ended June 30, 2020

(In thousands)

	Without Donor Restrictions	With Donor Restrictions	Total
Revenues, gains, losses and other support: Net realized and unrealized gains (losses) on			
investments	\$ (3,741)	14,488	10,747
Rents, royalties and timber sales	3,810	148	3,958
Interest and dividends	1,081	1,101	2,182
Gifts	1	5,294	5,295
Required match of donor contributions	(5)	5	_
Interfund interest	(350)	350	_
Other income	390	_	390
Net assets released from program		(
restrictions	8,365	(8,365)	
Total revenues, gains, losses and			
other support	9,551	13,021	22,572
Expenditures: Program services: Faculty support Scholarships Other academic programs	2,632 1,114 6,851	_ _ _	2,632 1,114 6,851
Total program service expenditures	10,597		10,597
Management and general Other investment expense Depletion expense Depreciation expense	2,293 1,546 4,485 40	_ _ _ 	2,293 1,546 4,485 40
Total expenditures	18,961		18,961
Change in net assets	(9,410)	13,021	3,611
Net assets – beginning of year	89,245	294,267	383,512
Net assets – end of year	\$ 79,835	307,288	387,123

USA RESEARCH AND TECHNOLOGY CORPORATION

(Discretely Presented Component Unit of the University of South Alabama)

Statements of Revenues, Expenses, and Changes in Net Position

Years ended September 30, 2021 and 2020

(In thousands)

		2021	2020
Operating revenues	\$	3,795	3,961
Operating expenses: Building management and operating expenses Depreciation and amortization Legal and administrative fees Insurance		1,090 1,173 219 36	1,163 1,161 221 29
Total operating expenses		2,518	2,574
Operating income		1,277	1,387
Nonoperating revenues (expenses): Interest expense Other		(998) 3	(1,085) 8
Net nonoperating expenses		(995)	(1,077)
Increase in net position		282	310
Net position: Beginning of year	_	1,031	721
End of year	\$ <u></u>	1,313	1,031

UNIVERSITY OF SOUTH ALABAMA HEALTH CARE AUTHORITY

(Discretely Presented Component Unit of the University of South Alabama)

Statements of Revenues, Expenses, and Changes in Net Position

Years ended September 30, 2021 and 2020

(In thousands)

		2021	2020
Operating revenues:			
Patient service revenues (net of provision for bad debts of			
\$2,065 in 2021 and \$643 in 2020)	\$	27,906	18,581
Other operating revenues		2,208	1,196
Total operating revenues		30,114	19,777
Operating expenses:			
Salaries and benefits		33,283	22,992
Building and equipment expenses		5,317	2,787
Medical and surgical supplies		3,922	2,194
Other expenses		6,666	4,769
Depreciation and amortization		583	415
Total operating expenses	_	49,771	33,157
Operating loss	_	(19,657)	(13,380)
Nonoperating revenues:			
Investment income		2	5
Support from University of South Alabama		25,765	10,478
Interest expense		(1)	· —
Other nonoperating revenues		471	196
Total nonoperating revenues		26,237	10,679
Increase (decrease) in net position		6,580	(2,701)
Net position at beginning of year		230	2,931
Net position at end of year	\$	6,810	230

See accompanying notes to basic financial statements.

UNIVERSITY OF SOUTH ALABAMA (A Component Unit of the State of Alabama)

Statements of Cash Flows

Years ended September 30, 2021 and 2020

(In thousands)

		2021	2020
Cash flows from operating activities:			
Receipts related to tuition and fees	\$	129,312	127,260
Receipts from and on behalf of patients and third-party payers	Ψ	632,531	561,967
Receipts from grants and contracts		41,186	38,627
Receipts related to auxiliary enterprises		18,965	19,237
Payments to suppliers and vendors		(405,550)	(301,683)
Payments to employees and related benefits		(468,316)	(474,360)
Payments for scholarships and fellowships		(33,012)	(14,574)
Other operating receipts		33,943	19,402
Net cash used in operating activities	_	(50,941)	(24,124)
Cash flows from noncapital financing activities:			
State appropriations		126,481	123,063
Endowment gifts		7,894	5,411
Agency funds received		1,654	2,537
Agency funds disbursed		(2,171)	(1,851)
Student loan program receipts		137,743	144,694
Student loan program disbursements		(135,445)	(145,725)
Other nonoperating revenues		76,567	119,217
Other nonoperating expenses		(56,255)	(14,298)
Net cash provided by noncapital financing activities	_	156,468	233,048
Cash flows from capital and related financing activities:			
Capital contributions and grants		5,555	6,631
Purchases of capital assets		(77,898)	(101,589)
Proceeds from sales of capital assets		94	18
Proceeds from issuance of capital debt		50,535	64,528
Principal payments on capital debt		(25,787)	(40,988)
Interest payments on capital debt	_	(19,501)	(15,699)
Net cash used in capital and related financing activities	_	(67,002)	(87,099)
Cash flows from investing activities:			
Interest and dividends on investments		9,208	8,582
Purchases of investments		(108,189)	(119,852)
Proceeds from sales of investments	_	61,403	107,360
Net cash used in investing activities		(37,578)	(3,910)
Net increase in cash and cash equivalents		947	117,915
Cash and cash equivalents (unrestricted and restricted):			
Beginning of year	_	288,378	170,463
End of year	\$_	289,325	288,378

UNIVERSITY OF SOUTH ALABAMA (A Component Unit of the State of Alabama)

Statements of Cash Flows

Years ended September 30, 2021 and 2020

(In thousands)

		2021	2020
Reconciliation of operating loss to net cash used in operating activities:			
Operating loss	\$	(129,803)	(75,604)
Adjustments to reconcile operating loss to net cash used in operating activities:	Ψ	(1-0,000)	(1-,)
Depreciation and amortization		54,985	50,237
Changes in assets and liabilities, net:		•	,
Student receivables		1,574	(1,568)
Net patient receivables		(8,030)	7,308
Grants and contracts receivables		(5,522)	(2,452)
Other receivables		(17,790)	(18,447)
Prepaid expenses, inventories, and other		(7,743)	11,936
Accounts payable and accrued liabilities		62,162	4,252
Unrecognized revenues		2,629	214
Net cash used in operating activities	\$	(47,538)	(24,124)
Noncash investing, noncapital financing, and capital and related financing transactions:			
Net increase in fair value of investments recognized as a component of investment			
income	\$	56,087	14,980
Addition of capital leases		2,572	3,584
Gifts of capital, investments and other assets		4,592	115
Capitalization of construction period interest		3,677	4,662
Decrease in accounts payable related to capital assets		(289)	(2,967)

See accompanying notes to basic financial statements.

(A Component Unit of the State of Alabama)

Notes to Basic Financial Statements

September 30, 2021 and 2020

(1) Summary of Significant Accounting Policies

(a) Reporting Entity

On May 3, 1963, the Governor of Alabama signed enabling legislation creating the University of South Alabama (the University). The accompanying basic financial statements present the financial position and activities of the University, which is a component unit of the State of Alabama.

The financial reporting entity, as defined by Governmental Accounting Standards Board (GASB) Statement No. 14, *The Financial Reporting Entity*, and amended by GASB Statement No. 39, *Determining Whether Certain Organizations Are Component Units*, GASB Statement No. 61, *The Financial Reporting Entity: Omnibus*, and GASB Statement No. 80, *Blending Requirements for Certain Component Units*, consists of the primary government and all of its component units. Component units are legally separate organizations for which the primary government is financially accountable. In addition, the primary government may determine, through exercise of management's professional judgment, that the inclusion of an organization that does not meet the financial accountability criteria is necessary in order to prevent the reporting entity's financial statements from being misleading. In such instances, that organization is included as a component unit. Accordingly, the basic financial statements include the accounts of the University, as the primary government, and the accounts of the entities discussed below as component units.

GASB Statement No. 61 amended GASB Statements No. 14 and No. 39, and provides criteria for determining whether certain organizations should be reported as component units based on the nature and significance of their relationship with the primary government. Such criteria include the appointment of a voting majority of the board of the organization, the ability to impose the will of the primary government on the organization and the financial benefits/burden between the primary government and the potential component unit. The statement also clarifies reporting and disclosure requirements for those organizations. Based on these criteria as of September 30, 2021 and 2020, the University reports the University of South Alabama Foundation (USA Foundation), the USA Research and Technology Corporation (the Corporation) and the University of South Alabama Health Care Authority (HCA) as discretely presented component units. Each of these entities issues separate audited financial statements, which can be obtained by contacting Polly Stokley, Senior Associate Vice President for Finance and Administration, University of South Alabama Administration Building 170, Mobile, Alabama 36688.

The University is also affiliated with the South Alabama Medical Science Foundation (SAMSF), Gulf Coast TotalCare (Gulf Coast) and the University of South Alabama Foundation for Research and Commercialization (FRAC). These entities are considered component units of the University under the provisions of GASB Statements No. 14, 39, 61 and 80. However, these entities are not presented in the accompanying financial statements as the University does not consider them significant enough to warrant inclusion in the University's reporting entity.

GASB requires the University, as the primary government, to include in its basic financial statements, as a blended component unit, organizations that, even though they are legally separate entities, meet certain requirements. Based on these requirements, the University reports the Professional Liability Trust Fund (PLTF), General Liability Trust Fund (GLTF), USA HealthCare Management, LLC (HCM),

(A Component Unit of the State of Alabama)

Notes to Basic Financial Statements

September 30, 2021 and 2020

Jaguar Realty, LLC, USA Health Physician Billing Services, LLC, USA Health Hospital Billing Services, LLC, USA Health Anesthesia Billing Services, LLC, USA Health MCI Business Services, LLC, USA Health Children's and Women's Provider Based Clinics, LLC and USA Health Reference Lab Billing Services, LLC as blended component units. All significant transactions among the University and its blended component units have been eliminated.

(b) Professional Liability and General Liability Trust Funds

The medical malpractice liability of the University is maintained and managed in its separate Professional Liability Trust Fund in which the University, HCM, SAMSF and HCA are the only participants. In accordance with the bylaws of the PLTF, the president of the University is responsible for appointing members of the PLTF policy committee. Additionally, the general liability of the University, HCM, SAMSF, the Corporation and HCA is maintained and managed in its General Liability Trust Fund for which the University is responsible. The PLTF and GLTF are separate legal entities, which are governed by the University Board of Trustees through the University president. As such, PLTF and GLTF are reported as blended component units (see note 18 for further discussion of, and disclosure for, these entities).

(c) USA HealthCare Management, LLC

In June 2010, the University's Board of Trustees approved the formation of USA HealthCare Management, LLC. HCM was organized for the purpose of managing and operating on behalf of, and as agent for, substantially all of the health care clinical enterprise of the University. The University is the sole member of HCM. HCM commenced operations in October 2010, and is reported as a blended component unit (see note 18 for further discussion of, and disclosure for, this entity).

(d) USA Health Billing Limited Liability Companies

In fiscal year 2019, the University formed the USA Health Physician Billing Services, LLC, USA Health Hospital Billing Services, LLC, USA Health Anesthesia Billing Services, LLC and USA Health Reference Lab Billing Services, LLC as not-for-profit limited liability companies, whereby the University is the sole member. In fiscal year 2021, the University formed USA Health MCI Business Services, LLC and USA Health Children's and Women's Provider Based Clinics, LLC as not for profit limited liability companies, whereby the University is the sole member. These companies were created to assist with the complex patient and insurance billing of USA Health, a division of the University that includes two hospitals and a cancer treatment center.

(e) University of South Alabama Health Care Authority

In May 2017, the University's Board of Trustees approved the formation of the University of South Alabama Health Care Authority (HCA). The HCA is a public corporation created under and pursuant to the provisions of the State of Alabama University Authority Act of 2016. The HCA employs physicians and staff of certain physician practice groups as determined appropriate by the University. Operations commenced on August 1, 2017. HCA presents its financial statements in accordance with GASB. During fiscal year 2020, three not for profit limited liability companies were formed. There was no financial activity for these entities during fiscal year 2020 or 2021. The HCA is a sole member of two of these limited liability companies and the majority owner of the third limited liability company. During fiscal year 2021, two additional not-for-profit limited liability companies were formed. There was no

(A Component Unit of the State of Alabama)

Notes to Basic Financial Statements

September 30, 2021 and 2020

financial activity for these entities during fiscal year 2021. HCA is a sole member of these limited liability companies. Based on these requirements, HCA reports Mobile Heart USA, LLC, USA HCA OBGYN Services, LLC, USA HCA PBC, LLC, USA Health Industrial Medicine, LLC, USA Health IPA, LLC and USA Health, LLC as blended component units. The majority owned limited liability company, USA BC ASC Holdco, LLC, is anticipated to be an equity method investment. USA BC ASC Holdco, LLC also 100% owns USA Baldwin County ASC, LLC. There was no financial activity in this entity in the year ended September 30, 2021. Since inception, HCA's operations have been partially funded by the University, with total support amounting to \$25,765,000 during the year ended September 30, 2021 and \$10,478,000 during the year ended September 30, 2020. This support is reported in nonoperating expenses on the University's statements of revenues, expenses, and changes in net position. Due to the significance of the relationship between the University and HCA, the HCA is considered a component unit of the University. The accompanying statements of net position and statements of revenues, expenses, and changes in net position for HCA as of and for the years ended September 30, 2021 and 2020 are discretely presented.

(f) University of South Alabama Foundation

The University of South Alabama Foundation is a not-for-profit corporation that was organized for the purpose of promoting education, scientific research, and charitable purposes, and to assist in developing and advancing the University in furthering, improving, and expanding its properties, services, facilities, and activities. Because of the significance of the relationship between the University and the USA Foundation, the USA Foundation is considered a component unit of the University. The Board of Directors of the USA Foundation is not appointed or controlled by the University. The University receives distributions from the USA Foundation primarily for scholarship, faculty and other support. Total distributions received or accrued by the University for the years ended September 30, 2021 and 2020 were \$10,698,000 and \$10,280,000, respectively, and are included primarily in other nonoperating revenues and capital contributions and grants in the University's statements of revenues, expenses, and changes in net position. The USA Foundation presents its financial statements in accordance with standards issued by the Financial Accounting Standards Board (FASB). The USA Foundation is reported in separate financial statements because of the difference in the financial reporting format since the USA Foundation follows FASB rather than GASB pronouncements. The USA Foundation has a June 30 fiscal year end, which differs from the University's September 30 fiscal year end. In accordance with GASB Statement No. 14 and GASB Statement No. 61, the University has included the Foundation's statements as of June 30, 2021 and June 30, 2020 in the University's financial statements for the years ended September 30, 2021 and September 30, 2020, respectively. The accompanying consolidated statements of financial position and consolidated statements of activities and changes in net assets for the USA Foundation as of and for the years ended June 30, 2021 and 2020 are discretely presented.

(g) USA Research and Technology Corporation

USA Research and Technology Corporation is a not-for-profit corporation that exists for the purpose of furthering the educational and scientific mission of the University by developing, attracting, and retaining technology and research industries in Alabama that will provide professional and career opportunities to the University's students and faculty. Because of the significance of the relationship between the University and the Corporation, the Corporation is considered a component unit of the

(A Component Unit of the State of Alabama)

Notes to Basic Financial Statements

September 30, 2021 and 2020

University. The Corporation presents its financial statements in accordance with GASB. The accompanying statements of net position and statements of revenues, expenses, and changes in net position for the Corporation as of and for the years ended September 30, 2021 and 2020 are discretely presented.

(h) Measurement Focus and Basis of Accounting

For financial reporting purposes, the University is considered a special purpose governmental agency engaged only in business type activities, as defined by GASB Statement No. 34, *Basic Financial Statements – and Management's Discussion and Analysis for State and Local Governments*, as amended by GASB Statement No. 35, *Basic Financial Statements and Management's Discussion and Analysis for Public Colleges and Universities*. Accordingly, the University's basic financial statements have been presented using the economic resources measurement focus and the accrual basis of accounting. Under the accrual basis, revenues are recognized when earned, and expenses are recorded when an obligation has been incurred.

(i) Use of Estimates

The preparation of financial statements in conformity with U.S. generally accepted accounting principles requires that management make estimates and assumptions affecting the reported amounts of assets and liabilities, revenues and expenses, as well as disclosure of contingent assets and liabilities. Actual results could differ from those estimates.

In particular, laws and regulations governing the Medicare and Medicaid programs are extremely complex and subject to interpretation. As a result, there is at least a reasonable possibility that recorded estimates related to these programs could change by a material amount in the near term.

(j) Cash and Cash Equivalents

Cash and cash equivalents are defined as petty cash, demand accounts, certificates of deposit, and any short-term investments that take on the character of cash. These investments have maturities of less than three months at the time of purchase and include repurchase agreements and money market accounts.

(k) Investments and Investment Income

The University reports the fair value of investments using the three-level hierarchy established under GASB Statement No. 72, Fair Value Measurement and Application. The fair value of alternative investments (low-volatility multi-strategy funds of funds) and certain private equity partnerships do not have readily ascertainable market values and the University values these investments in accordance with valuations provided by the general partners or fund managers of the underlying partnerships or companies, typically based on net asset value (NAV) of the partnership or commingled vehicle. Because some of these investments are not readily marketable, the estimated fair value is subject to uncertainty and, therefore, may differ from the fair value that would have been used had a ready market for the investment existed. Investments received by gift are recorded at fair value at the date of receipt. Changes in the fair value of investments are reported in net investment income.

(A Component Unit of the State of Alabama)

Notes to Basic Financial Statements

September 30, 2021 and 2020

(I) Derivatives

The University has adopted the provisions of GASB Statement No. 53, *Accounting and Financial Reporting for Derivative Instruments*. GASB Statement No. 53 establishes a framework for accounting and financial reporting related to derivative instruments, requiring the fair value of derivatives to be recognized in the basic financial statements. At September 30, 2021 and 2020, the University had two hedging derivative instruments, interest rate swaps, in effect. In accordance with hedge accounting, the changes in fair values of the interest rate swaps are reported as changes in deferred inflows and outflows and the fair values of the interest rate swaps are recognized in other long-term liabilities and deferred inflows and outflows on the statements of net position since the interest rate swaps were deemed effective.

(m) Deferred Outflows and Inflows of Resources

Deferred outflows of resources consist of employer contributions to the Teacher's Retirement System of Alabama and the Public Education Employees Health Insurance Plan subsequent to the plan's measurement dates, changes in proportion and differences between employer contributions and proportionate share of contributions related to the OPEB plan, changes in actuarial and other assumptions related to the pension plan, changes in the fair value of interest rate swaps and the loss on the defeasement of certain bond amounts.

Deferred inflows of resources consist of the proportionate share of the differences between expected and actual experience related to the pension plan, net difference between projected and actual earnings on pension and OPEB plan investments, changes of assumptions in the OPEB plan, changes in proportion and differences between employer contributions and proportionate share of contributions in pension and OPEB plans, changes in the fair values of interest rate swaps and gain on the refunding of certain bond amounts.

(n) Bond Premiums, Discounts, and Loss on Extinguishment Costs

Bond premiums, discounts, and loss on extinguishment costs associated with the issuance of certain bond series are capitalized and amortized over the life of the respective bond series on a straight-line basis in accordance with generally accepted accounting principles.

(o) Accounts Receivable

Patient receivables primarily result from hospital and ambulatory patient service revenues. Accounts receivable – other includes amounts due from students, the federal government, state and local governments, or private sources in connection with reimbursement of allowable expenditures made pursuant to the University's grants and contracts. Accounts and patient receivables are recorded net of estimated uncollectible amounts.

(p) Inventories

The University's inventories primarily consist of medical supplies and pharmaceuticals. Medical supplies and pharmaceuticals are stated at the lower of cost (first-in, first-out method) or market.

(A Component Unit of the State of Alabama)

Notes to Basic Financial Statements

September 30, 2021 and 2020

(q) Capital Assets

Capital assets are recorded at cost, if purchased, or, if donated, at fair value at the date of donation. Depreciation is provided over the estimated useful life of each class of depreciable assets using the straight-line method. Major renewals and renovations are capitalized. Costs for repairs and maintenance are expensed when incurred. When assets are retired or otherwise disposed of, the cost and related accumulated depreciation are removed from the accounts and the gain or loss, if any, is included in nonoperating revenues (expenses) in the statements of revenues, expenses, and changes in net position.

All capital assets other than land are depreciated using the following asset lives:

Buildings, infrastructure and certain	
building components	40 to 100 years
Fixed equipment	10 to 20 years
Land improvements	8 to 20 years
Library materials	10 years
Other equipment	4 to 15 years

Certain buildings are componentized for depreciation purposes.

Interest costs for certain constructed assets are capitalized as a component of the cost of acquiring those assets. The amount of interest capitalized for the years ended September 30, 2021 and 2020 was approximately \$3,677,000 and \$4,662,000, respectively.

The University evaluates impairment in accordance with GASB Statement No. 42, *Accounting and Financial Reporting for Impairment of Capital Assets and for Insurance Recoveries*. For the years ended September 30, 2021 and 2020, no impairments were recorded.

(r) Unrecognized Revenues

Student tuition, fees, and dormitory rentals are initially recorded as unrecognized revenues and then recognized over the applicable portion of each school term. In fiscal years 2020 and 2021, USA Health received Advanced Medicare funding, which is reported as unrecognized revenues in the 2020 and 2021 statements of net position.

(s) Cost Sharing Multiple-Employer Pension Plan

Employees of the University are covered by a cost sharing multiple-employer defined benefit pension plan (the Plan) administered by the Teachers' Retirement System of Alabama (TRS). The TRS financial statements are prepared using the economic resources measurement focus and accrual basis of accounting. Contributions are recognized as revenues when earned, pursuant to Plan requirements. Benefits and refunds are recognized as expenses when due and payable in accordance with the terms of the Plan. Expenses are recognized when the corresponding liability is incurred, regardless of when the payment is made. Investments are reported at fair value. Financial statements are prepared in accordance with requirements of the GASB. Under these requirements, the Plan is considered a

(A Component Unit of the State of Alabama)

Notes to Basic Financial Statements

September 30, 2021 and 2020

component unit of the State of Alabama and is included in the State's Comprehensive Annual Financial Report.

(t) Postemployment Benefits Other Than Pensions (OPEB)

Employees of the University are covered by a cost sharing multiple-employer other post employment benefit plan administered by the Alabama Retired Education Employees Health Care Trust (Trust). The Trust's financial statements are prepared using the economic resources measurement focus and accrual basis of accounting. This includes for purposes of measuring the net OPEB liability, deferred outflows of resources and deferred inflows of resources related to OPEB, and OPEB expense, information about the fiduciary net position of the Trust and additions to/deductions from the Trust's fiduciary net position. Plan member contributions are recognized in the period in which the contributions are due. Employer contributions are recognized when due pursuant to plan requirements. Benefits are recognized when due and payable in accordance with the terms of the Plan. In accordance with GASB, the Trust is considered a component unit of the State of Alabama and is included in the State's Comprehensive Annual Financial Report.

(u) Classification of Net Position

The University's net position is classified as follows:

Net investment in capital assets reflects the University's total investment in capital assets, net of outstanding debt obligations related to those capital assets. To the extent debt has been incurred but not yet expended for capital assets, such debt is excluded from the calculation of *net investment in capital assets*.

Restricted, nonexpendable net position consists of endowment and similar type funds for which donors or other outside sources have stipulated, as a condition of the gift instrument, that the principal is to be maintained inviolate and in perpetuity, and invested for the purpose of producing present and future income, which may either be expended or added to principal.

Restricted, expendable net position includes resources that the University is legally or contractually obligated to spend in accordance with restrictions imposed by external parties.

Unrestricted net position represents resources derived from student tuition and fees, state appropriations, patient service revenues, sales and services of educational activities and auxiliary enterprises. Auxiliary enterprises are substantially self-supporting activities that provide services for students, faculty and staff. While unrestricted net position may be designated for specific purposes by action of management or the Board of Trustees, they are available for use at the discretion of the governing board to meet current expenses for any purpose. Substantially all unrestricted net position is designated for academic and research programs and initiatives and capital programs.

When an expense is incurred that can be paid using either restricted or unrestricted resources, the University addresses each situation on a case-by-case basis prior to determining the resources to be used to satisfy the obligation.

(A Component Unit of the State of Alabama)

Notes to Basic Financial Statements

September 30, 2021 and 2020

(v) Scholarship Allowances and Student Financial Aid

Student tuition and fees, and certain other revenues from students, are reported net of scholarship discounts and allowances in the statements of revenues, expenses, and changes in net position. Scholarship discounts and allowances are the difference between the stated charge for goods and services provided by the University and the amount paid by students and/or third parties making payments on the students' behalf. Certain governmental grants, such as Pell grants and other federal, state, or nongovernmental programs are recorded as either operating or nonoperating revenues in the University's basic financial statements based on their classification as either an exchange or a nonexchange transaction. To the extent that revenues from such programs satisfy tuition and fees and certain other student charges, the University has recorded a scholarship discount and allowance.

(w) Donor Restricted Endowments

The University is subject to the "Uniform Prudent Management of Institutional Funds Act" (UPMIFA) of the Code of Alabama. This law allows the University, unless otherwise restricted by the donor, to spend net appreciation, realized and unrealized, of the endowment assets. The law also allows the University to appropriate for expenditure or accumulate to an endowment fund such amounts as the University determines to be prudent for the purposes for which the endowment fund was established. The University's endowment spending policy provides that 4.5% of the five-year invested net asset moving average value (inclusive of net realized and unrealized gains and losses), as measured at September 30, is available annually for spending. The University's policy is to retain the endowment net interest and dividend income and net realized and unrealized appreciation with the endowment after distributions allowed by the spending policy have been made. These amounts, unless otherwise directed by the donor, are included in restricted expendable net position.

(x) Classification of Revenues

The University has classified its revenues as either operating or nonoperating revenues.

Operating revenues include activities that have the characteristics of exchange transactions such as student tuition and fees, net of scholarship discounts and allowances; patient service revenues, net of provision for bad debts; most federal, state, and local grants and contracts; and sales and services of auxiliary enterprises, net of scholarship allowances.

Nonoperating revenues include activities that have the characteristics of nonexchange transactions, such as state appropriations, investment income and gifts and contributions.

(y) Gifts and Pledges

Pledges of financial support from organizations and individuals representing an unconditional promise to give are recognized in the basic financial statements once all eligibility requirements, including time requirements, have been met. In the absence of such a promise, revenue is recognized when the gift is received. Endowment pledges generally do not meet eligibility requirements, as defined by GASB Statement No. 33, *Accounting and Financial Reporting for Nonexchange Transactions*, and are not recorded as assets until the related gift has been received. Unconditional promises that are expected to be collected in future years are recorded at the present value of the estimated future cash flows.

(A Component Unit of the State of Alabama)

Notes to Basic Financial Statements

September 30, 2021 and 2020

(z) Grants and Contracts

The University has been awarded grants and contracts for which funds have not been received or expenditures made for the purpose specified in the award. These awards have not been reflected in the basic financial statements, but represent commitments of sponsors to provide funds for specific research or training projects. For grants that have allowable cost provisions, the revenue will be recognized as the related expenditures are made. For grants with work completion requirements, the revenue is recognized as the work is completed. For grants without either of the above requirements, the revenue is recognized as it is received.

(aa) Patient Service Revenues and Electronic Health Records Incentive Program

Patient service revenues are reported at estimated net realizable amounts due from patients, third-party payers and others for healthcare services rendered, including estimated retroactive revenue adjustments due to future audits, reviews and investigations. Retroactive adjustments are considered in the recognition of revenue on an estimated basis in the period the related services are rendered and such amounts are adjusted in future periods, as adjustments become known or as years are no longer subject to such audits, reviews and investigations.

(bb) Compensated Absences

The University accrues annual leave for employees as incurred at rates based upon length of service and job classification.

(cc) Recently Adopted Accounting Pronouncements

In 2021, the University adopted the provisions of GASB Statement No. 84, *Fiduciary Activities*, which addresses the criteria for identifying fiduciary activities of all state and local governments. The University also adopted provisions of GASB Statement, No. 90, *Majority Equity Interests*, in 2021. This Statement specifies that a majority equity interest in a legally separate organization should be reported as an investment using the equity method, with certain exceptions, if a government holding of the equity interest meets the definition of an investment. There was no significant impact to the University in 2021 related to these statements.

In 2020, the University adopted the provisions of GASB Statement No. 88, *Certain Disclosures Related to Debt, Including Direct Borrowings and Direct Placements*, which updates the information that is disclosed in the financial statements related to debt. There was no significant impact to the University in the adoption of this statement.

(2) Income Taxes

The University is classified as both a governmental entity under the laws of the State of Alabama and as a tax-exempt entity under Section 501(a) of the Internal Revenue Code as an organization described in Section 501(c)(3). Consistent with these designations, no provision for income taxes has been made in the accompanying basic financial statements.

In addition, the University's discretely presented component units, except for HCA, are tax-exempt entities under Section 501(a) of the Internal Revenue Code as organizations described in Section 501(c)(3). The

(A Component Unit of the State of Alabama)

Notes to Basic Financial Statements

September 30, 2021 and 2020

income of HCA is excluded from federal and state income taxation pursuant to the provisions of Section 115(1) of the Internal Revenue Code. Consistent with these designations, no provision for income taxes has been made in the accompanying discretely presented component unit financial statements.

(3) Cash and Cash Equivalents

Pursuant to the Security for Alabama Funds Enhancement Act, funds on deposit may be placed in an institution designated as a qualified public depository (QPD) by the State of Alabama. QPD institutions pledge securities to a statewide collateral pool administered by the State Treasurer's office. Such financial institutions contribute to this collateral pool in amounts proportionate to the total amount of public fund deposits at their respective institutions. The securities are held at the Federal Reserve Bank and are designated for the State of Alabama. Additional collateral was not required for University funds on deposit with QPD institutions. At September 30, 2021 and 2020, the net public deposits subject to collateral requirements for all institutions participating in the pool totaled approximately \$16.5 billion and \$14.2 billion, respectively. The University had cash and cash equivalents, including restricted cash and cash equivalents, in the pool of \$289,325,000 and \$288,378,000 at September 30, 2021 and 2020, respectively.

At September 30, 2021, restricted cash and cash equivalents consist of \$2,586,000 related to cash included in the PLTF and GLTF to pay insurance liability claims, \$56,972,000 of unspent proceeds from the issuance of University bonds for capital purchases as outlined in the bond indenture, \$11,287,000 related to collateral requirements of interest rate swaps, \$9,129,000 related to restricted donations related to certain capital projects, and \$2,287,000 related to endowment funds. At September 30, 2020, restricted cash and cash equivalents consist of \$1,183,000 related to cash included in the PLTF and GLTF to pay insurance liability claims, \$31,958,000 of unspent proceeds from the issuance of University bonds for capital purchases as outlined in the bond indenture, \$9,468,000 related to collateral requirements of interest rate swaps, \$6,887,000 related to restricted donations related to certain capital projects, and \$1,309,000 related to endowment funds.

(4) Investments

(a) University of South Alabama

The investments of the University are invested pursuant to the University of South Alabama "Nonendowment Cash Pool Investment Policies," the "Endowment Fund Investment Policy," and the "Derivatives Policy" (collectively referred to as the University Investment Policies) as adopted by the Board of Trustees. The purpose of the nonendowment cash pool investment policy is to provide guidelines by which commingled funds not otherwise needed to meet daily operational cash flows can be invested to earn a maximum return, yet still maintain sufficient liquidity to meet fluctuations in the inflows and outflows of University operational funds. Further, endowment fund investment policies exist to provide earnings to fund specific projects of the endowment fund, while preserving principal. The University Investment Policies require that management apply the "prudent person" standard in the context of managing its investment portfolio.

The investments of the blended component units of the University are invested pursuant to the separate investment policy shared by the PLTF and GLTF (the Trust Fund Investment Policy.) The objectives of the Trust Fund Investment Policy are to provide a source of funds to pay general and professional liability claims and to achieve long-term capital growth to help defray future funding

(A Component Unit of the State of Alabama)

Notes to Basic Financial Statements September 30, 2021 and 2020

requirements. Additionally, certain investments of the University's component units, both blended and discretely presented, are subject to The Uniform Prudent Management of Institutional Funds Act (UPMIFA) as well as any requirements placed on them by contract or donor agreements.

Certain investments, primarily related to the University's endowment assets, are pooled. The University uses this pool to manage its investments and distribute investment income to individual endowment funds.

Investments and restricted investments of the University, by type, at fair value, are as follows at September 30, 2021 and 2020 (in thousands):

		2021	2020
U.S. Treasury securities \$	5	13,202	12,033
U.S. federal agency notes		58,057	73,994
Commingled equity funds		117,826	92,882
Commingled fixed income funds		90,056	42,127
Marketable equity securities		54,701	36,728
Marketable debt securities		12,394	12,749
Private equity		21,514	14,805
Managed income alternative investments			
(low-volatility multi-strategy funds of funds)		42,618	36,126
\$	§	410,368	321,444

At September 30, 2021 and 2020, restricted investments consist of endowment funds, funds held in the PLTF and GLTF to pay insurance liability claims and funds related to collateral requirements of the interest rate swaps.

At September 30, 2021 and 2020, \$42,307,000 and \$28,113,000, respectively, of cumulative appreciation in fair value of investments of donor-restricted endowments was recognized and is included in restricted expendable net position in the accompanying statements of net position.

The University invests in several private equity funds. At September 30, 2021, the University had capital commitments to those funds of \$5,344,000.

(i) Credit Risk and Concentration of Credit Risk

Nonendowment Cash Pool Investment Policy

The University Investment Policies limit investment in corporate bonds to securities with a minimum "A" rating, at the time of purchase, by both Moody's and Standard and Poor's. Investments in corporate paper are limited to issuers with a minimum quality rating of P-1 by Moody's, A-1 by Standard and Poor's or F-1 by Fitch.

(A Component Unit of the State of Alabama)

Notes to Basic Financial Statements

September 30, 2021 and 2020

Additionally, the University Investment Policies require that not more than 10% of the cash, cash equivalents and investments of the University be invested in the obligations of a single private corporation and not more than 35% of the cash, cash equivalents and investments of the University be invested in the obligations of a single government agency.

Endowment Fund Investment Policy

The University Investment Policies limit investment in fixed income securities to securities with a minimum "BAA" rating, at the time of purchase, by both Moody's and Standard and Poor's. Money Market Funds selected shall contain securities whose credit rating at the absolute minimum would be rated investment grade by Standard and Poor's, and/or Moody's. Investment in fixed income securities within the fixed income portfolio shall be restricted to only investment grade bonds rated "BAA" or higher. Any investment in below investment grade bonds shall be considered an equity or fixed income alternative investment.

Additionally, the University Investment Policies require that not more than 5% of the Endowment Fund assets of the University be allocated to an individual investment manager and no more than 25% of the Endowment Fund assets be allocated to a "Funds of Funds" or multi-manager fund.

(A Component Unit of the State of Alabama)

Notes to Basic Financial Statements September 30, 2021 and 2020

The University's exposure to credit risk and concentration of credit risk at September 30, 2021 and 2020 is as follows:

	2021		
	Credit rating	Percentage of total investments	
Federal National Mortgage Association	AAA	1.3 %	
Federal Home Loan Mortgage Corporation	AAA	3.1	
Federal Home Loan Banks	AAA	4.9	
Federal Farm Credit Banks Funding Corporation	AAA	4.9	
Common Fund Bond Fund	A+	5.2	
PIMCO Pooled Bond Fund	BAA+/AA/A	12.6	
MSIFT Ultra Fixed Income Funds	AAAf	4.1	
US Treasury securities	AAA	3.2	
Marketable debt securities	BBB- to AAA	3.0	

	2020		
	Credit rating	Percentage of total investments	
Federal National Mortgage Association	AAA	4.9 %	
Federal Home Loan Mortgage Corporation	AAA	13.5	
Federal Farm Credit Banks Funding Corporation	AAA	3.1	
Common Fund Bond Fund	AAA	6.5	
PIMCO Pooled Bond Fund	BAA+/AA/A	6.6	
US Treasury securities	AAA/AA+	3.7	
Marketable debt securities	BBB- to AAA	4.0	

(A Component Unit of the State of Alabama)

Notes to Basic Financial Statements September 30, 2021 and 2020

(ii) Interest Rate Risk

At September 30, 2021 and 2020, the maturity dates of the University's fixed income investments are as follows (in thousands):

				2021				
	-	Years to maturity						
	_	Fair value	Less than 1	1–5	6–10	More than 10		
U.S. Treasury securities	\$	13,202	1,201	6,848	5,153	_		
U.S. federal agency notes		58,057	_	45,183	4,984	7,890		
Marketable debt securities Commingled fixed income		12,394	1,634	5,084	5,278	398		
funds	_	90,056	33,425	31,700	3,660	21,270		
	\$_	173,709	36,260	88,815	19,075	29,558		

				2020				
	_	Years to maturity						
	_	Fair value	Less than 1	1–5	6–10	More than 10		
U.S. Treasury securities	\$	12,033	1,938	4,263	5,832	_		
U.S. federal agency notes		73,994	_	65,666	_	8,328		
Marketable debt securities Commingled fixed income		12,749	1,805	6,204	4,163	577		
funds	_	42,127	1,379	1,501	3,467	35,780		
	\$_	140,903	5,122	77,634	13,462	44,685		

Commingled fixed income funds are classified based on the weighted average maturity of the individual investment instruments within each fund.

The University's Investment Policies do not specifically address the length to maturity on investments which the University must follow; however, they do require that the maturity range of investments be consistent with the liquidity requirements of the University.

(iii) Custodial Credit Risk

Custodial credit risk is the risk that, in the event of a failure of the counterparty to a transaction, an organization will not be able to recover the value of investment or collateral securities that are in the possession of an outside party. The University's investments are held by third party institutions in the name of the University. The University's Investment Policies do not specifically address custodial credit risk.

(iv) Mortgage-Backed Securities

The University, from time to time, invests in mortgage-backed securities such as the Federal Home Loan Mortgage Corporation (FHLMC), the Federal National Mortgage Association (FNMA), and other government sponsored enterprises of the United States government. The University invests in these

(A Component Unit of the State of Alabama)

Notes to Basic Financial Statements

September 30, 2021 and 2020

securities to increase the yield and return on its investment portfolio given the available alternative investment opportunities.

(v) Fair Value Measurement

Fair value measurements represent the price that would be received to sell an asset or paid to transfer a liability in an orderly transaction between market participants at the measurement date. The University measures and records its investments using fair value measurement guidelines established by GASB Statement No. 72. These guidelines prioritize the inputs of valuation techniques used to measure fair value, as follows:

- Level 1: Quoted prices for identical investments in active markets;
- Level 2: Observable inputs other than quoted market prices; and,
- Level 3: Unobservable inputs

The level in the fair value hierarchy that determines the classification of an asset or liability depends on the lowest level input that is significant to the fair value measurement. Observable inputs are derived from quoted market prices for assets or liabilities traded on an active market where there is sufficient activity to determine a readily determinable market price. Investments that are not traded on an active exchange and do not have a quoted market price are classified as unobservable inputs. The University's assets that have unobservable inputs consist of the investment in real estate, with fair value based on an independent third party appraisal performed by qualified appraisers specializing in real estate investments, and of investments in private capital, with fair value determined by the investment managers and primarily utilizes management assumptions and best estimates after considering internal and external factors. Other assets included in the University's investment portfolio with unobservable inputs are the shares or units in certain partnerships or other commingled funds that do not have readily determinable fair values. For these funds, fair value is estimated using the net asset value reported by the investment managers as a practical expedient to fair value. Such investments have not been categorized within the fair value hierarchy. The fair value amounts presented in this table are intended to permit reconciliation of the fair value hierarchy to the amounts presented in the statements of net position.

(A Component Unit of the State of Alabama)

Notes to Basic Financial Statements

September 30, 2021 and 2020

The following tables summarize the fair value measurements for all investment assets and liabilities carried at fair value as of September 30, 2021 and 2020 (in thousands):

	_	Asset fair	value measureme	ents at September	30, 2021
Description	_	Level 1	Level 2	Level 3	Total
U.S. Treasury securities	\$	13,202	_	_	13,202
U.S. federal agency notes		_	58,057	_	58,057
Commingled equity funds		67,833	49,993	_	117,826
Commingled fixed income funds		68,786	21,270	_	90,056
Marketable equity securities		54,701	_	_	54,701
Marketable debt securities		12,394	_	_	12,394
Private equity	_			19,510	19,510
Total investments					
at fair value	\$_	216,916	129,320	19,510	365,746
Investments measured at NAV:					
Private equity					2,004
Managed income alternative					,
investments (low volatility					
multi-strategy funds of					
funds)					42,618
Total investments				\$	410,368

		Liability fair value measurements at September 30, 2021						
Description	_	Level 1	Level 2	Level 3	Total			
Interest rate exchange								
agreements	\$		38,317	_	38,317			

(A Component Unit of the State of Alabama)

Notes to Basic Financial Statements September 30, 2021 and 2020

Description

Asset fair value measurements at September 30, 2020						
 Level 1	Level 2	Level 3	Total			
\$ 12,033	_	_	12,03			
	72.004		72.00			

	-				
U.S. Treasury securities	\$	12,033	_	_	12,033
U.S. federal agency notes		_	73,994	_	73,994
Commingled equity funds		54,336	38,546	_	92,882
Commingled fixed income funds		21,183	20,944	_	42,127
Marketable equity securities		36,728	_	_	36,728
Marketable debt securities		12,749	_	_	12,749
Private equity				13,473	13,473
Total investments at fair value	\$	137,029	133,484	13,473	283,986
	Ť				,
Investments measured at NAV: Private equity					1,332
Managed income alternative investments (low volatility multi-strategy funds of					
funds)					36,126
141140)					30,120
Total investments				\$	321,444

		Liability fair value measurements at September 30, 2020						
Description	_ =	Level 1	Level 2	Level 3	Total			
Interest rate exchang	e							
agreements	\$		50,162	_	50,162			

A rollforward schedule of amounts for Level 3 financial instruments for the fiscal years ended September 30, 2021 and 2020 is as follows (in thousands):

	 Private e	equity
Description	2021	2020
Beginning balance	\$ 13,473	11,638
Purchases	1,674	790
Net realized/unrealized gains (losses)	5,408	1,477
Sales	 (1,045)	(432)
Ending balance	\$ 19,510	13,473

(A Component Unit of the State of Alabama)

Notes to Basic Financial Statements September 30, 2021 and 2020

(b) University of South Alabama Foundation

Investments in securities consist primarily of equity securities totaling \$238,006,000 and \$157,457,000 at June 30, 2021 and 2020, respectively.

Investment income was comprised of the following for the years ended June 30, 2021 and 2020 (in thousands):

		2020	
Unrealized gains	\$	54,502	7,651
Realized gains		6,754	3,096
Timber sales		2,660	3,190
Interest and dividends		2,458	2,182
Rents		753	705
Royalties		62	63_
	\$	67,189	16,887

Investment related expenses in the amounts of \$437,000 and \$368,000 are included in the USA Foundation's management and general expenses in the accompanying consolidated statements of activities and changes in net assets for the years ended June 30, 2021 and 2020, respectively.

Real estate at June 30, 2021 and 2020 consisted of the following property held (in thousands):

	2021	2020
Land and land improvements – held for investment	\$ 18,826	52,423
Building and building improvements – held for investment	 1,078	1,032
	\$ 19,904	53,455

Timber and mineral properties are stated at fair value. Depletion of mineral properties is recognized over the remaining producing lives of the properties based on total estimated production and current-period production. Depletion of timber properties is recognized on a specific identification basis as timber rights are sold or on a unit basis for sales made on that basis. Reforestation costs consisting of site preparation and planting of seedlings are capitalized.

Investments at June 30, 2021 and 2020, include an equity interest in a timberland management company. The company's primary assets consist of timberland. The Foundation's proportionate share of the fair value of the company is based upon the valuation from the trustee responsible for the management of the company and the timber valuation.

The USA Foundation has adopted Accounting Standards Codification (ASC) 820, Fair Value Measurement and Disclosures. ASC 820 provides a single definition of fair value and a hierarchical

(A Component Unit of the State of Alabama)

Notes to Basic Financial Statements September 30, 2021 and 2020

framework for measuring it, as well as establishing additional disclosure requirements about the use of fair value to measure assets and liabilities. Fair value measurements are classified as either observable or unobservable in nature. Observable fair values are derived from quoted market prices for investments traded on an active exchange or in dealer markets where there is sufficient activity and liquidity to allow price discovery by substantially all market participants (Level 1). The USA Foundation's observable values consist of investments in exchange-traded equity securities with a readily determinable market price. Other observable values are fair value measurements derived either directly or indirectly from quoted market prices (Level 2). Investments that are not traded on an active exchange and do not have a quoted market price are classified as unobservable (Level 3). The USA Foundation's unobservable values consist of investments in timber and real estate with fair values based on independent third-party appraisals performed by qualified appraisers specializing in timber and real estate investments.

The USA Foundation's investment assets at June 30, 2021 and 2020, are summarized based on the criteria of ASC 820 as follows (in thousands):

	Fair value measurements at June 30, 2021						
Description	_	Level 1	Level 2	Level 3		Total	
Equity securities Timber and mineral	\$	134,997	_	_		134,997	
properties		_	_	171,385		171,385	
Real estate		_	_	19,904		19,904	
Other investments				5,809	_	5,809	
	\$	134,997		197,098	ı	332,095	
Investment in Commonfund							
measured at NAV						103,009	
					\$	435,104	

(A Component Unit of the State of Alabama)

Notes to Basic Financial Statements September 30, 2021 and 2020

Fair value measurements at June 30, 2020

	_				
Description	_	Level 1	Level 2	Level 3	 Total
Equity securities Timber and mineral	\$	105,487	_	_	105,487
properties			_	168,063	168,063
Real estate		_	_	53,455	53,455
Other investments	_			5,811	 5,811
	\$_	105,487		227,329	332,816
Investment in Commonfund					
measured at NAV					 51,970
					\$ 384,786

For the years ended June 30, 2021 and 2020, activity in investment assets valued at fair value based on unobservable values is as follows (in thousands):

	2021							
Description		Timber and mineral properties	Real estate	Other investments	Total			
Beginning balance Net unrealized gains	\$	168,063	53,455	5,811	227,329			
(losses)		7,184	(2,571)	(2)	4,611			
Reforestation		295	_	_	295			
Purchase of timberland		_	14	_	14			
Sale of real estate		_	(30,959)	_	(30,959)			
Depreciation/depletion	_	(4,157)	(35)		(4,192)			
Ending balance	\$_	171,385	19,904	5,809	197,098			

(A Component Unit of the State of Alabama)

Notes to Basic Financial Statements September 30, 2021 and 2020

2020

Description		Timber and mineral properties	Real estate	Other investments	Total				
Beginning balance Net unrealized gains	\$	164,307	61,508	5,809	231,624				
(losses)		8,030	(8,019)	2	13				
Reforestation		351	_	_	351				
Purchase of timberland		20	_	_	20				
Sale of timberland		(160)	_	_	(160)				
Depreciation/depletion	_	(4,485)	(34)		(4,519)				
Ending balance	\$_	168,063	53,455	5,811	227,329				

As of June 30, 2021, the USA Foundation has no outstanding commitments to purchase securities or other investments. Additionally, substantially all of the USA Foundation's equity securities at June 30, 2021 are considered readily liquid. Timber and mineral properties, real estate, and other investments are generally considered illiquid.

(A Component Unit of the State of Alabama)

Notes to Basic Financial Statements September 30, 2021 and 2020

(5) Capital Assets

(a) University of South Alabama

A summary of the University's capital asset activity for the years ended September 30, 2021 and 2020 follows (in thousands):

			2021		
	Beginning balance	Additions	Transfers	Reductions	Ending balance
Capital assets not being depreciated:					
Land and other \$ Construction-in-progress	28,722 149,675	1,394 41,907	27 (115,399)_		30,143 76,183
	178,397	43,301	(115,372)		106,326
Capital assets being depreciated:					
Land improvements Buildings, fixed equipment,	58,176	1,781	11,872	_	71,829
and infrastructure Other equipment Library materials	857,612 250,432 82,438	16,230 12,419 5,372	101,201 2,299 —	(33) (3,343) —	975,010 261,807 87,810
	1,248,658	35,802	115,372	(3,376)	1,396,456
Less accumulated depreciation for:					
Land improvements Buildings, fixed equipment,	(27,477)	(3,180)	_	_	(30,657)
and infrastructure Other equipment Library materials	(344,332) (172,521) (64,641)	(27,602) (20,704) (3,475)	(80) 80 —	33 2,928 ———	(371,981) (190,217) (68,116)
	(608,971)	(54,961)		2,961	(660,971)
Capital assets being					
depreciated, net	639,687	(19,159)	115,372	(415)	735,485
Capital assets, net \$	818,084	24,142		(415)	841,811

At September 30, 2021, the University had commitments of approximately \$28,969,000 related to various construction projects.

(A Component Unit of the State of Alabama)

Notes to Basic Financial Statements September 30, 2021 and 2020

	2020				
	Beginning balance	Additions	Transfers	Reductions	Ending balance
Capital assets not being depreciated:					
Land and other \$ Construction-in-progress	24,382 97,030	4,331 83,432	9 (30,787)		28,722 149,675
	121,412	87,763	(30,778)		178,397
Capital assets being depreciated:					
Land improvements Buildings, fixed equipment,	48,408	1,020	8,748	_	58,176
and infrastructure Other equipment Library materials	838,191 243,278 78,757	7,857 9,799 3,681	19,131 2,899 ———	(7,567) (5,544) ——	857,612 250,432 82,438
	1,208,634	22,357	30,778	(13,111)	1,248,658
Less accumulated depreciation for:					
Land improvements Buildings, fixed equipment,	(25,128)	(2,349)	_	_	(27,477)
and infrastructure Other equipment Library materials	(325,100) (158,694) (61,323)	(25,352) (19,183) (3,318)		6,120 5,356 —	(344,332) (172,521) (64,641)
	(570,245)	(50,202)		11,476	(608,971)
Capital assets being					
depreciated, net	638,389	(27,845)	30,778	(1,635)	639,687
Capital assets, net \$	759,801	59,918		(1,635)	818,084

At September 30, 2020, the University had commitments of approximately \$14,513,000 related to various construction projects.

(A Component Unit of the State of Alabama)

Notes to Basic Financial Statements September 30, 2021 and 2020

(b) USA Research and Technology Corporation

Changes in capital assets for the years ended September 30, 2021 and 2020 are as follows (in thousands):

	2021				
	Beginning balance	Additions	Transfers	Reductions	Ending balance
Land \$	223	_	_	_	223
Land improvements	1,985	_	_	-	1,985
Buildings	28,465	88	_	(34)	28,519
Tenant improvements	1,975	438	596	(520)	2,489
Other equipment	381	20	_	(11)	390
Construction in progress -					
nondepreciable		712	(596)		116
	33,029	1,258		(565)	33,722
Less accumulated depreciation for:					
Land improvements	(1,500)	(95)	_	_	(1,595)
Buildings	(10,249)	(7 4 9)	_	34	(10,964)
Tenant improvements	(1,233)	(241)	_	520	(954)
Other equipment	(309)	(32)		9	(332)
	(13,291)	(1,117)		563	(13,845)
Capital assets, net \$	19,738	141		(2)	19,877

(A Component Unit of the State of Alabama)

Notes to Basic Financial Statements

September 30, 2021 and 2020

	2020					
	Beginning balance	Additions	Transfers	Reductions	Ending balance	
Land \$	223	_	_	_	223	
Land improvements	1,985	_	_	_	1,985	
Buildings	28,452	13	_	_	28,465	
Tenant improvements	1,974	4	_	(3)	1,975	
Other equipment	387	_	_	(6)	381	
Construction in progress -						
nondepreciable	10			(10)		
	33,031	17		(19)	33,029	
Less accumulated depreciation for:						
Land improvements	(1,406)	(94)	_	_	(1,500)	
Buildings	(9,502)	(747)	_	_	(10,249)	
Tenant improvements	(1,001)	(233)	_	1	(1,233)	
Other equipment	(282)	(32)		5	(309)	
	(12,191)	(1,106)		6	(13,291)	
Capital assets, net \$	20,840	(1,089)		(13)	19,738	

(A Component Unit of the State of Alabama)

Notes to Basic Financial Statements

September 30, 2021 and 2020

(c) Health Care Authority

A summary of HCA's capital assets activity for the years ended September 30, 2021 and 2020 follows:

			2021		
	Beginni baland	-	Transfers	Reductions	Ending balance
Capital assets not being depreciated:					
Construction in progress		95 2,245	(395)	_	2,245
Works of art	\$	<u> </u>			1
	3	96 2,245	(395)		2,246
Capital assets being depreciated:					
Leasehold improvements	2	71 348	395	_	1,014
Equipment	2,0	39 1,328	_	_	3,367
Computer software		51 78			129
	2,3	61 1,754	395		4,510
Less accumulated depreciation for:					
Leasehold improvements	(34) (51)	_	_	(85)
Equipment	(7	90) (517)	_	_	(1,307)
Computer software		(1) (15)			(16)
	(8	25) (583)			(1,408)
Capital assets being					
depreciated, net	1,5	36 1,171			3,102
Capital assets, net	\$ 1,9	32 3,416			5,348

At September 30, 2021, HCA had commitments of \$133,733 related to various construction projects.

(A Component Unit of the State of Alabama)

Notes to Basic Financial Statements

September 30, 2021 and 2020

			2020		
	Beginning balance	Additions	Transfers	Reductions	Ending balance
Capital assets not being depreciated: Construction in progress Works of art	240 \$ —	155 1	_ _	_ _	395 1
	240	156			396
Capital assets being depreciated: Leasehold improvements Equipment Computer software	56 1,716 — 1,772	215 323 51 589			271 2,039 51 2,361
Less accumulated depreciation for: Leasehold improvements Equipment Computer software	(13) (397) ————————————————————————————————————	(21) (393) (1) (415)			(34) (790) (1) (825)
Capital assets being depreciated, net Capital assets, net	1,362 \$ 1,602	<u>174</u> 330			1,536 1,932

At September 30, 2020, HCA had commitments of \$51,419 related to various construction projects.

(A Component Unit of the State of Alabama)

Notes to Basic Financial Statements September 30, 2021 and 2020

(6) Noncurrent Liabilities

A summary of the University's noncurrent liability activity for the years ended September 30, 2021 and 2020 follows (in thousands):

	Less amou						
	Beginning			Ending	due within	Noncurrent	
	<u>balance</u>	Additions	Reductions	balance	one year	liabilities	
Long-term debt:							
Bonds payable \$	452,651	65,922	(36,329)	482,244	23,327	458,917	
Notes payable from direct borrowings	5,431		(1,062)	4,369	1,090	3,279	
Capital lease obligations	13,272	2,572	(6,758)	9,086	5,358	3,728	
Capital lease obligations	13,272	2,512	(0,730)	3,000	3,330	3,720	
Total long-term							
debt	471,354	68,494	(44,149)	495,699	29,775	465,924	
					·		
Other noncurrent liabilities:							
Net pension liability	294,615	20,976	_	315,591	_	315,591	
Net OPEB liability	103,288	157,358	_	260,646	_	260,646	
Other long-term liabilities	93,026	8,165	(10,821)	90,370	6,747	83,623	
Ç				-			
Total other							
noncurrent							
liabilities	490,929	186,499	(10,821)	666,607	6,747	659,860	
Total noncurrent							
liabilities \$	962,283	254,993	(54,970)	1,162,306	36,522	1,125,784	

(A Component Unit of the State of Alabama)

Notes to Basic Financial Statements September 30, 2021 and 2020

	2020					
	Less amounts					3
	Beginning balance	Additions	Reductions	Ending balance	due within one year	Noncurrent liabilities
Long-term debt:						
Bonds payable \$	423,629	64,528	(35,506)	452,651	20,314	432,337
Notes payable from direct borrowings	4,295	2,147	(1,011)	5,431	1,063	4,368
Capital lease obligations	15,502	3,584	(5,814)	13,272	6,656	6,616
Total long-term						
debt	443,426	70,259	(42,331)	471,354	28,033	443,321
Other noncurrent liabilities:						
Net pension liability	282,739	11,876	_	294,615	_	294,615
Net OPEB liability	259,418	8,565	(164,695)	103,288	_	103,288
Other long-term liabilities	96,451	2,418	(5,843)	93,026	6,515	86,511
Total other						
noncurrent						
liabilities	638,608	22,859	(170,538)	490,929	6,515	484,414
Total noncurrent						
liabilities \$	1,082,034	93,118	(212,869)	962,283	34,548	927,735
Ψ	1,002,001	55,110	(2.2,000)	552,200	54,040	527,700

Other long-term liabilities primarily consist of self-insurance liabilities, liabilities related to compensated absences and the fair value of derivatives. Amounts due within one year are included in current portion of other long-term liabilities.

During 2017, the University entered into a note payable for a period of ten years payable monthly at \$19,000. This agreement commenced in November 2016 to finance improvements of the HVAC system. In January 2020, there was an amendment of the Alabama Power note payable by an increase in the amount of \$2,147,000. The amount outstanding on the note at September 30, 2021 and 2020 is \$3,033,000 and \$3,402,000, respectively, and is reported as long-term debt (and current portion thereof) in the statements of net position.

In July 2018, the University converted a 2015 line of credit into a term loan for a period of five years, with monthly payments of \$63,000 and interest accruing at the fixed rate of 3.85% per annum. The amount outstanding at September 30, 2021 and 2020 is \$1,336,000 and \$2,029,000, respectively, and is reported as long-term debt (and current portion thereof) in the statements of net position.

During 2020, the University entered into a variable rate revolving line of credit with Hancock Whitney Bank to ensure the University was adequately prepared for potential cash-flow issues that could have been caused by the onset of the COVID-19 pandemic. The \$50,000,000 line of credit expired in June 2021 and

(A Component Unit of the State of Alabama)

Notes to Basic Financial Statements

September 30, 2021 and 2020

was not renewed. There were no draws on the line of credit during the years ended September 30, 2021 or 2020.

(a) USA Research and Technology Corporation

(i) Notes Payable

Notes payable from direct borrowings consisted of the following at September 30, 2021 and 2020 (in thousands):

		2021	2020
PNC Bank promissory note, 4.38%, payable through 2028	\$	11,730	12,195
PNC Bank promissory note, 4.50%, payable through 2021		_	7,103
University of South Alabama, 3.00%, payable through 2023		800	1,183
Hancock Whitney promissory note, 3.08%, payable through 2	031	8,191	
	\$	20,721	20,481

The first promissory note payable to PNC Bank has a 10-year term and amortization is based on a 20-year term. The promissory note payable is secured by an interest in tenant leases for Buildings II and III, and an interest in income received from rental of Buildings II and III. The Corporation agreed to not transfer or encumber the buildings or its leasehold interest in the real estate on which the buildings stand.

The second promissory note payable to PNC Bank had a 10-year term and amortization was based on a 20-year term. The promissory note payable was secured by an interest in tenant leases for Building I and the dialysis services building, and an interest in income received from rental of Building I and the Dialysis Services Building. The Corporation agreed to not transfer or encumber the buildings or its leasehold interest in the real estate on which the buildings stand.

In connection with each PNC note, the University entered into an agreement with the lender providing that for any year in which the Corporation's debt service coverage ratio is less than 1 to 1, the University will pay the Corporation rent equal to the amount necessary to bring the ratio to 1 to 1. The debt service coverage ratio is calculated by dividing the sum of unrestricted cash and cash equivalents at the beginning of the year (reduced by current year capital asset additions) and current year change in net position (determined without depreciation, amortization, and interest expenses) by current year debt service. For fiscal 2021, the Corporation's debt service coverage ratio was 1.3 to 1.

In fiscal 2021, the Corporation refinanced the second promissory note payable to PNC Bank by entering into an agreement with Hancock Whitney Bank for a promissory note payable with a 10-year term. Amortization of this note is based on a 10-year term and is secured by an interest in rental leases and an interest in income received from rental of the following buildings: Building I, Building III, and the Dialysis Services Building. The Corporation agreed to not transfer or encumber the buildings or its leasehold interest in the real estate on which the buildings stand. The note payable to Hancock Whitney is subject to the same debt service coverage ratio as the PNC note.

(A Component Unit of the State of Alabama)

Notes to Basic Financial Statements

September 30, 2021 and 2020

The Corporation's outstanding notes from direct borrowings with PNC Bank and Hancock Whitney Bank contain a provision that, in the event of default, PNC Bank or Hancock Whitney Bank may take any or all of the following actions: (a) declare the loan due and payable, (b) declare the note in default, and (c) exercise any other remedies or rights which it has under any instrument executed in connection with the loan. Prior to any of these actions, however, PNC Bank and Hancock Whitney Bank will give the University 30 days to cure the default. The Corporation's outstanding note from a direct borrowing with the University contains a provision that, in the event principal payments are not made when due, allows the University to declare the loan due and payable.

(ii) Debt Service on Long-Term Obligations

At September 30, 2021, total future debt service by fiscal year is as follows (in thousands):

	_	Debt service on notes					
	_	Principal	Interest	Total			
2022	\$	1,342	769	2,111			
2023		1,390	720	2,110			
2024		1,022	676	1,698			
2025		1,061	637	1,698			
2026		1,101	597	1,698			
2027–2032	_	14,805	1,264	16,069			
Total	\$_	20,721	4,663	25,384			

(iii) Derivative Transaction

The Corporation was a party to a derivative with Wells Fargo Bank, N.A., the counterparty (successor to Wachovia Bank, N.A. the original counterparty). The derivative was a "receive variable, pay fixed" interest rate swap entered into in connection with the promissory note to Wells Fargo Bank, N.A.

The swap was terminated on June 20, 2018 as part of a transaction refunding the Wells Fargo loan with the proceeds of a loan from PNC Bank. The fee paid by the Corporation to Wells Fargo to terminate the swap was \$1,478,000. Pursuant to GASB Statement No. 65, the fee is reported in deferred outflows on the statements of net position and amortized to interest expense according to the percentage of annual interest paid on the loan from PNC Bank to the total interest to be paid on that loan over the 118 months that were remaining on the Wells Fargo loan when the swap was terminated. At September 30, 2021 and 2020, the balance was \$921,000 and \$1,089,000, respectively.

(A Component Unit of the State of Alabama)

Notes to Basic Financial Statements September 30, 2021 and 2020

(7) Bonds Payable

Bonds payable consisted of the following at September 30, 2021 and 2020 (in thousands):

		2021	2020
University Facilities Revenue Capital Improvement Bonds, Series 2012-A,			
2.92% payable through August 2032	\$	_	16,523
University Facilities Revenue Capital Improvement Bonds, Series 2013-A,	•		,
2.83% payable through August 2033		21,290	22,764
University Facilities Revenue Capital Improvement Bonds, Series 2013-B,			
2.83% payable through August 2033		5,323	5,691
University Facilities Revenue Capital Improvement Bonds, Series 2013-C,			
2.78% payable through August 2028		5,179	5,841
University Facilities Revenue Refunding Bonds, Series 2014-A, variable rate			
payable at 68% of LIBOR plus .73%, 0.83% and 1.87% at			
September 30, 2021 and 2020, respectively, payable through March 2024		24,160	31,440
University Facilities Revenue Capital Improvement Bonds, Series 2015,			
2.47% payable through August 2030		3,375	3,750
University Facilities Revenue Refunding Bonds, Series 2016-A,			
3.00% to 5.00% payable through November 2037		77,455	80,310
University Facilities Revenue Refunding Bonds, Series 2016-B, variable rate			
payable at 79% of one month LIBOR plus 0.72% and 68% of one-month LIBOR			
plus 0.82% at September 30, 2021 and 2020, respectively, (0.776% at			
September 30, 2021), payable through December 2036, pursuant to the right of the			
holder to cause all principal to be due after December 1, 2026		20,000	20,000
University Facilities Revenue Refunding Bonds, Series 2016-C, variable rate			
payable at 79% of one month LIBOR plus 0.77% and 68% of one-month LIBOR			
plus 0.87% at September 30, 2021 and 2020, respectively, (0.826% at			
September 30, 2021), payable through December 2036, pursuant to the right of the		05.000	05.000
holder to cause all principal to be due after December 1, 2028		35,000	35,000
University Facilities Revenue Refunding Bonds, Series 2016-D, variable rate			
payable at 79% of one month LIBOR plus 0.83% and 68% of one-month LIBOR plus 0.93% at September 30, 2021 and 2020, respectively, (0.886% at			
September 30, 2021), payable through December 2036, pursuant to the right of the			
holder to cause all principal to be due after December 1, 2031		45,000	45,000
University Facilities Revenue Bonds, Series 2017, 2.00% to 5.00%, payable		43,000	43,000
through October 2037		33,690	34,990
University Facilities Revenue Bonds, Series 2019-A, 5.00%, payable		00,000	01,000
through April 2049		47,750	47,750
University Facilities Revenue Bonds, Series 2019-B, 3.09% to 4.10%,		,.	,. 55
payable through April 2033		17,205	18,440
		•	,

(A Component Unit of the State of Alabama)

Notes to Basic Financial Statements September 30, 2021 and 2020

	 2021	2020
University Facilities Revenue Bonds, Series 2019-C,		
1.87%, payable through April 1, 2030	16,112	17,630
University Facilities Revenue Bonds, Series 2020,		
4%, payable through April 1, 2040	36,105	37,005
University Facilities Revenue Bonds, Series 2021,		
4%, payable through April 1, 2041	40,555	_
University Facilities Revenue Bonds, Series 2021-B		
1.398%, payable through August 1, 2032	 15,387	
	443,586	422,134
Plus unamortized premium	40,173	32,141
Less unamortized debt extinguishment costs	 (1,515)	(1,624)
	\$ 482,244	452,651

Substantially all student tuition and fee and auxiliary revenues secure University bonds. Additionally, security for all bonds includes USA Health Children's and Women's Hospital revenues in an amount not exceeding \$10,000,000. The Series 2012-A Bonds began maturing in August 2013. In July 2021 the University issued Series 2021-B to refund the remaining Series 2012-A bonds. The Series 2013-A, 2013-B and 2013-C Bonds began maturing in August 2014 and are redeemable beginning in June 2023. The Series 2014-A Bonds began maturing in March 2015 and are redeemable by the University at any time. The Series 2015 Bonds began maturing in August 2015 and were redeemable beginning in June 2020. The Series 2016-A Bonds began maturing in November 2018 and are redeemable beginning in November 2026. The Series 2016-B, C and D Bonds will begin maturing in December 2024 and became redeemable as of December 2017. The Series 2017 Bonds began maturing in October 2017 and are redeemable beginning in October 2027. The Series 2019-A Bonds will begin maturing in April 2033. The Series 2019-B Bonds began maturing in April 2021. Both Series 2019-A and 2019-B are both redeemable beginning in April 2029. The Series 2019-C Bonds began maturing on April 1, 2020 and are not subject to redemption at the option of the University. Series 2020 Bonds began maturing on April 1, 2021 and are redeemable beginning April 1, 2030. Series 2021 Bonds will begin maturing on April 1, 2022 and are redeemable beginning April 1, 2041. The Series 2021-B Bonds will begin maturing on August 1, 2022 and are not subject to redemption at the option of the University.

In September 2016, the University issued its University Facilities Revenue Refunding Bonds, Series 2016, with a face value of \$85,605,000. The proceeds from the Series 2016 Bonds were used to partially defease the Series 2008 Bonds. The funds were deposited into escrow trust funds to provide for the subsequent repayment of the Series 2008 Bonds when they were called in December 2018. Neither the asset of the escrow trust account, nor the defeased indebtedness is included in the accompanying statements of net position. The loss on the defeasement of the Series 2008 Bonds of \$7,859,000 was recorded as a deferred outflow and is being amortized over the remaining life of the Series 2016 Bonds and the balance of the related deferred outflow totaled \$5,886,000 and \$6,274,000, respectively, at September 30, 2021 and 2020. The principal outstanding on all defeased bonds is \$77,455,000 and \$80,310,000 at September 30,

(A Component Unit of the State of Alabama)

Notes to Basic Financial Statements

September 30, 2021 and 2020

2021 and 2020, respectively. The undefeased portion of the Series 2008 bonds was paid in full in August 2018.

In December 2016, the University issued its University Facilities Revenue Refunding Bonds, Series 2016-B, C & D, with a face value totaling \$100,000,000. The proceeds refunded the remaining outstanding Series 2006 Bonds. The gain on the refunding of the Series 2006 Bonds of \$4,539,000 was recorded as a deferred inflow and is being amortized over the remaining life of the Series 2016-B, C & D Bonds and the balance of the related net deferred inflow at September 30, 2021 and 2020 totaled \$3,442,000 and \$3,669,000, respectively.

In February 2020, the University issued its University Facilities Revenue Bonds, Series 2020, with a face value of \$37,005,000. The proceeds from the Series 2020 Bonds are financing a transportation hub, a warehouse building and improvements and new construction to certain USA Health facilities.

In March 2021, the University issued its University Facilities Revenue Bonds, Series 2021, with a face value of \$40,555,000. The proceeds from the Series 2021 Bonds are financing USA Health facilities and transportation infrastructure. In July 2021, the University issued its University Facilities Revenue Refunding Bonds, Series 2021-B, with a face value of \$15,387,000. The proceeds refunded the remaining Series 2012-A Bonds.

In September 2021, the terms for Bonds 2016-B, 2016-C and 2016-D were revised to address the removal of the LIBOR rate to be replaced by the ISDA-based replacement index after year ended September 30, 2021. The dates by which the Lender may cause all of the outstanding principal on such bonds to mature and become due and payable by the University were extended 5 years for each bond.

None of the proceeds from the issuance of the Series 2017 Bonds remained unspent at September 30, 2021, and \$2,356,000 of the proceeds remained unspent at September 30, 2020, and is included in restricted cash and cash equivalents on the 2020 statement of net position. None of proceeds from the issuance of the Series 2019-A and B Bonds remained unspent at September 30, 2021, and \$57,000 of the proceeds remained unspent at September 30, 2020, and is included in restricted cash and cash equivalents on the 2020 statement of net position. Approximately \$8,866,000 and \$29,545,000 of proceeds from the issuance of the Series 2020 Bonds remained unspent at September 30, 2021 and 2020, respectively and is included in restricted cash and cash equivalents on the 2021 statement of net position. Approximately \$48,106,000 of proceeds from the issuance of the Series 2021 Bonds remained unspent at September 30, 2021 and is included in restricted cash and cash equivalents on the 2021 statement of net position. All bond funds are restricted for capital purposes as outlined in the bond indentures. The University is subject to arbitrage restrictions on its bonded indebtedness prescribed by the U.S. Internal Revenue Service. As such, amounts are accrued as needed in the University's basic financial statements for any expected arbitrage liabilities. At September 30, 2021 and 2020, no amounts were due or recorded in the financial statements.

The University is subject to restrictive covenants related to its bonds payable.

(A Component Unit of the State of Alabama)

Notes to Basic Financial Statements September 30, 2021 and 2020

Debt Service on Long-Term Obligations

Total debt service (which includes bonds and notes payable) by fiscal years is as follows as of September 30, 2021 (in thousands):

		Debt service on notes and bonds						
	_	D.	onds	Notes payable from direct borrowing				
	_	Principal	Interest	Principal	Interest	Total		
	-	Гіпсіраі	Interest	Filicipal	IIILETESI	iotai		
2022	\$	21,282	14,743	1,090	39	37,154		
2023		22,324	14,095	989	11	37,419		
2024		23,292	13,550	371	_	37,213		
2025		21,289	12,962	371	_	34,622		
2026		22,190	12,343	371	_	34,904		
2027–2031		120,062	51,045	1,177	_	172,284		
2032–2036		122,812	30,788		_	153,600		
2037-2041		65,305	12,217		_	77,522		
2042-2046		16,050	4,730		_	20,780		
2047–2051	_	8,980	917			9,897		
Subtotal		443,586	\$ 167,390	4,369	50	615,395		
Plus (less):								
Unamortized bond premium Unamortized debt		40,173						
extinguishment costs	_	(1,515)						
Total	\$_	482,244	:	4,369				

(A Component Unit of the State of Alabama)

Notes to Basic Financial Statements

September 30, 2021 and 2020

(8) Capital Lease Obligations

The University has entered into various capital leases as a method of financing medical equipment, computer software and hardware, a heat recovery system, and other office equipment. Future minimum capital lease payments at September 30, 2021 are as follows (in thousands):

Year ending September 30:	
2022	\$ 5,576
2023	1,842
2024	1,094
2025	416
2026	368
2027-2038	145
	9,441
Less amounts representing interest	(355)
Net minimum lease payments	\$ 9,086

These amounts are included in long-term debt (and current portion thereof) in the accompanying statements of net position.

(9) Derivative Transactions - Interest Rate Swaps

The University is a party to two derivatives with Wells Fargo Bank, the counterparty. In December 2013, Wells Fargo exercised its option with respect to the synthetic advance refunding of the Series 2004 Bonds to enter into an interest rate swap agreement with the University with an effective date of March 15, 2014. The resulting derivative is a "receive-variable, pay-fixed" interest rate swap. As part of the overall plan of the synthetic refunding of the Series 2004 Bonds, the University redeemed those bonds in April 2014 with proceeds from the Series 2014-A Bonds.

In September 2016, Wells Fargo exercised its option with respect to the synthetic advance refunding of the Series 2006 Bonds to enter into an interest rate swap agreement with the University with an effective date of September 1, 2016. The resulting derivative is a "receive-variable, pay-fixed" interest rate swap. As part of the overall plan of the synthetic refunding of the Series 2006 Bonds, the University redeemed those bonds in December 2016 with proceeds from the Series 2016-B, C & D Bonds.

The terms of the derivatives require the University to post collateral when certain criteria are met. Such amounts are described in note 3.

The 2014 swap will terminate in March 2024, when the Series 2014-A Bonds mature. The notional amount of the swap will at all times match the outstanding principal amount of the bonds. Under the swap, the University pays the counterparty a fixed semi-annual payment based on an annual rate of 4.9753% and receives on a monthly basis a variable payment of 68% of the one-month LIBOR plus 0.25%. Conversely, the Series 2014-A Bonds bear interest on a monthly basis at 68% of the one-month LIBOR rate plus 0.73%.

(A Component Unit of the State of Alabama)

Notes to Basic Financial Statements

September 30, 2021 and 2020

The 2016 swap will terminate in December 2036, when the Series 2016-B, C & D Bonds mature. The notional amount of the swap will at all times match the outstanding principal amount of the bonds. Under the swap, the University pays the counterparty a fixed semi-annual payment based on an annual rate of 5% and receives on a monthly basis a variable payment of 68% of the one-month LIBOR plus 0.25%. Conversely, the Series 2016-B, C & D Bonds bear interest at a variable rate of 79% of the benchmark plus 72, 77 and 83 basis points, respectively.

Fair value. The 2014 interest rate swap had a negative fair value of approximately (\$9,138,000) at its inception. This amount, net of any amortization and adjustments to fair market value, is reported as a borrowing arising from the 2014 interest rate swap as other long-term liabilities in the amount of (\$1,663,000) and (\$3,001,000) in the statements of net position at September 30, 2021 and 2020, respectively. The change in the fair value of the swap of \$1,338,000 and \$652,000, respectively, during the years ended September 30, 2021 and 2020, is reported as a deferred inflow and contra liability (other long-term liabilities) in the statements of net position since the interest rate swap is a hedging derivative instrument. Net deferred inflows of resources for the 2014 interest rate swap totaled \$621,000 and \$197,000 at September 30, 2021 and 2020, respectively.

The 2016 interest rate swap had a negative fair value of approximately (\$48,530,000) at its inception. This amount, net of any amortization and adjustments to fair value, is reported as a borrowing arising from the 2016 interest rate swap as other long-term liabilities in the amount of (\$36,654,000) and (\$47,161,000) in the statements of net position at September 30, 2021 and 2020, respectively. The change in the fair value of the swap of \$10,507,000 and (\$5,064,000) during the years ended September 30, 2021 and 2020, respectively, is reported as a deferred outflow and contra asset (other noncurrent assets) in the statements of net position at September 30, 2021 and 2020 since the interest rate swap is a hedging derivative instrument. Net deferred inflows and outflows of resources for the 2016 interest rate swap totaled \$306,000 and \$8,417,000 at September 30, 2021 and 2020, respectively.

The fair values of the interest rate swaps were estimated using the zero-coupon method. This method calculates the future net settlement payments required by the swap, assuming the current forward rates implied by the yield curve correctly anticipate future spot interest rates. These payments are then discounted using the spot rates implied by the current yield curve for hypothetical zero-coupon bonds due on the date of each future net settlement.

Risks Associated with these Transactions

Interest rate risk. As the LIBOR rate decreases, the net payments on the swaps increase. This, however, is mitigated by the fact that a decline in the LIBOR rate will also result in a decrease of the University's interest payments on the Series 2014-A and Series 2016-B, C & D Bonds. The University's exposure is limited to 0.48% and 0.54% of the notional amounts, the difference in the payment from the counterparty and the interest payment on the Series 2014-A and Series 2016-B, C & D Bonds.

Credit risk. As of September 30, 2021 and 2020, the University was not exposed to credit risk on the interest rate swaps because they had a negative fair value. However, if interest rates change and the fair value of the derivatives become positive, the University would have a gross exposure to credit risk in the amount of the derivative's fair value. The counterparty was rated Aa2 by Moody's Investor Services and A+ by Standard & Poor's Ratings Services as of September 30, 2021 and 2020.

(A Component Unit of the State of Alabama)

Notes to Basic Financial Statements September 30, 2021 and 2020

Termination risk. The University may be required to terminate the swaps based on certain standard default and termination events, such as failure to make payments, breach of agreements and bankruptcy. As of the current date, no events of termination have occurred.

Derivative payments and hedged debt. As interest rates fluctuate, variable rate debt interest and net derivative payments will fluctuate. Using interest rates as of September 30, 2021 and calculating interest for subsequent years using forward rates of one month LIBOR, debt service requirements for the 2014 interest rate swap payments, by fiscal year, are as follows (in thousands):

			Variable rate note		Interest rate	
		_	Principal	Interest	swap, net	Total
2022		\$	7,655	164	945	8,764
2023			8,050	131	550	8,731
2024		_	8,455	54	176	8,685
	Total	\$_	24,160	349	1,671	26,180

Debt service requirements for the 2016 interest rate swap payments, by fiscal year, are as follows (in thousands):

			Variable rate note		Interest rate	
		_	Principal	Interest	swap, net	Total
2022		\$	_	877	4,663	5,540
2023			_	1,155	4,385	5,540
2024			_	1,403	4,137	5,540
2025			5,600	1,447	3,929	10,976
2026-2030			32,610	6,340	15,429	54,379
2031-2035			41,880	3,388	8,102	53,370
2036–2039		_	19,910	259	831	21,000
	Total	\$_	100,000	14,869	41,476	156,345

(10) Patient Service Revenues

USA Health has agreements with governmental and other third-party payers that provide for reimbursement at amounts different from their established rates. Contractual adjustments under third-party reimbursement programs represent the difference between USA Health's billings at established rates for services and amounts reimbursed by third-party payers.

A summary of the basis of reimbursement with major-third party payers follows:

Medicare – Substantially all acute care services rendered to Medicare program beneficiaries are paid at prospectively determined rates. These rates vary according to patient classification systems that are based

(A Component Unit of the State of Alabama)

Notes to Basic Financial Statements

September 30, 2021 and 2020

on clinical, diagnostic, and other factors. Additionally, USA Health is reimbursed for both direct and indirect medical education costs (as defined), principally based on per-resident prospective payment amounts and certain adjustments to prospective rate-per-discharge operating reimbursement payments. USA Health is generally paid for certain retroactively determined items at tentative rates, with final settlement determined after submission of annual cost reports by USA Health and audits by the Medicare fiscal intermediary.

USA Health University Hospital's Medicare cost reports have been audited by the Medicare fiscal intermediary through September 30, 2015.

USA Health Children's & Women's Hospital's Medicare cost reports have been audited by the Medicare fiscal intermediary through September 30, 2019.

Revenues from the Medicare program accounted for approximately 13% and 15% of USA Health's net patient service revenues for the years ended September 30, 2021 and 2020, respectively.

Blue Cross – Inpatient services rendered to Blue Cross subscribers are paid at a contractually determined per diem rate based upon MS-DRG groupings. Outpatient services are reimbursed under a contractually determined reimbursement methodology based on BCBS EAPGs.

Revenues from the Blue Cross program accounted for approximately 28% and 29% of USA Health's net patient service revenues for the years ended September 30, 2021 and 2020, respectively.

Medicaid – Inpatient services rendered to Medicaid program beneficiaries are reimbursed at all-inclusive prospectively determined per diem rates. Outpatient services are reimbursed based on an established fee schedule.

USA Health qualifies as a Medicaid essential provider and, therefore, also receives supplemental payments based on formulas established by the Alabama Medicaid Agency. There can be no assurance that USA Health will continue to qualify for future participation in this program or that the program will not ultimately be discontinued or materially modified.

Revenues from the Medicaid program accounted for approximately 25% and 26% of USA Health's net patient service revenues for the years ended September 30, 2021 and 2020, respectively.

Other – USA Health has entered into payment agreements with certain commercial insurance carriers, health maintenance organizations, and preferred provider organizations. The basis for payments to USA Health under these agreements include discounts from established charges and prospectively determined daily and case rates.

(A Component Unit of the State of Alabama)

Notes to Basic Financial Statements

September 30, 2021 and 2020

The composition of net patient service revenues for the years ended September 30, 2021 and 2020 follows (in thousands):

	_	2021	2020
Gross patient service revenues	\$	1,541,772	1,367,755
Less:			
Provision for contractual and other adjustments		(822,274)	(713,865)
Provision for bad debts	_	(96,820)	(99,459)
	\$	622,678	554,431

Changes in estimates related to prior cost reporting periods resulted in a decrease of approximately \$2,152,000 and a decrease of approximately \$2,986,000 in patient service revenues for the years ended September 30, 2021 and 2020, respectively.

(11) Defined Benefit Cost Sharing Pension Plan

Employees of the University are covered by a cost sharing multiple-employer defined benefit pension plan administered by the TRS.

(a) Plan Description

The TRS was established in September 1939, under the provisions of Act 419 of the Legislature of 1939 for the purpose of providing retirement allowances and other specified benefits for qualified persons employed by State-supported educational institutions. The responsibility for the general administration and operation of the TRS is vested in its Board of Control. The TRS Board of Control consists of 15 trustees. The Plan is administered by the Retirement Systems of Alabama (RSA). Title 16-Chapter 25 of the code of Alabama grants the authority to establish and amend the benefit terms to the TRS Board of Control. The Plan issues a publicly available financial report that can be obtained at www.rsa-al.gov.

(b) Benefits Provided

State law establishes retirement benefits as well as death and disability benefits and any ad hoc increase in postretirement benefits for the TRS. Benefits for TRS members vest after ten years of creditable service. Tier 1 TRS members who retire after age sixty with ten years or more of creditable service or with twenty-five years of services (regardless of age) are entitled to an annual retirement benefit, payable monthly for life. Service and disability retirement benefits are based on a guaranteed minimum or formula method, with the member receiving payment under the method that yields the higher monthly benefit. Under the formula method, members of the TRS are allowed 2.0125% of their average final compensation (highest three of the last ten years) for each year of service.

Act 377 of the Legislature of 2012 established a new tier of benefits (Tier 2) for members hired on or after January 1, 2013. Tier 2 TRS members are eligible for retirement after age sixty-two with ten years or more of creditable service and are entitled to an annual retirement benefit, payable monthly for life. Service and disability retirement benefits are based on a guaranteed minimum or formula method, with

(A Component Unit of the State of Alabama)

Notes to Basic Financial Statements

September 30, 2021 and 2020

the member receiving payment under the method that yields the highest monthly benefit. Under the formula method, Tier 2 members of the TRS are allowed 1.65% of their average final compensation (highest five of the last ten years) for each year of service. Members are eligible for disability retirement if they have ten years of credible service, are currently in-service, and determined by the RSA Medical Board to be permanently incapacitated from further performance of duty. Preretirement death benefits are calculated and paid to the beneficiary based on the member's age, service credit, employment status, and eligibility for retirement.

(c) Contributions

Covered members of the TRS contributed 5% of earnable compensation to the TRS as required by statute until September 30, 2011. From October 1, 2011 to September 30, 2012, covered members of the TRS were required by statute to contribute 7.25% of earnable compensation. Effective October 1, 2012, covered Tier 1 members of the TRS are required by statute to contribute 7.50% of earnable compensation. Certified law enforcement, correctional officers, and firefighters of the TRS contributed 6% of earnable compensation as required by statute until September 30, 2011. From October 1, 2011 to September 30, 2012, certified law enforcement, correctional officers, and firefighters of the TRS were required by statute to contribute 8.25% of earnable compensation. Effective October 1, 2012, certified law enforcement, correctional officers, and firefighters of the TRS are required by statute to contribute 8.50% of earnable compensation.

Tier 2 covered members of the TRS contribute 6% of earnable compensation to the TRS as required by statute. Tier 2 certified law enforcement, correctional officers, and firefighters of the TRS are required by statute to contribute 7% of earnable compensation.

Participating employers' contractually required contribution rates were 12.36% of annual pay for Tier 1 members and 11.22% of annual pay for Tier 2 members. These required contribution rates are a percent of annual payroll, actuarially determined as an amount that, when combined with member contributions, is expected to finance the costs of benefits earned by members during the year, with an additional amount to finance any unfunded accrued liability. Total employer contributions to the pension plan from the University were \$21,566,000 and \$21,413,000 for the years ended September 30, 2021 and 2020, respectively.

(d) Pension Liabilities, Pension Expenses, Deferred Outflows of Resources and Deferred Inflows of Resources Related to Pensions

At September 30, 2021 and 2020, the University reported a liability of \$315,591,000 and \$294,615,000, respectively, for its proportionate share of the collective net pension liability. At September 30, 2021, the collective net pension liability was measured as of September 30, 2020 and the total pension liability used to calculate the net pension liability was determined by an actuarial valuation as of September 30, 2019. The University's proportion of the collective net pension liability is based on the employer's shares of contributions to the pension plan relative to the total employer contributions of all participating TRS employers. At the measurement date of September 30, 2020, the University's proportion of contributions to the pension plan was 2.551330%, which was a decrease of 0.113206% from its proportion measured as of September 30, 2019 of 2.664536%.

(A Component Unit of the State of Alabama)

Notes to Basic Financial Statements September 30, 2021 and 2020

For the years ended September 30, 2021 and 2020, the University recognized pension expense of approximately \$18,845,000 and \$17,629,000, respectively, which is included in salaries and benefits on the statements of revenues, expenses, and changes in net position.

At September 30, 2021 and 2020, the University reported deferred outflows of resources and deferred inflows of resources related to pensions from the following sources (in thousands):

		2021		
	_	Deferred outflows of resources	Deferred inflows of resources	
	_			
Net difference between projected and actual earnings on	Φ.	00.400		
pension plan investments	\$	23,438	_	
Changes of assumptions		3,282	_	
Differences between expected and actual experience		15,619	5,473	
Changes in proportion and differences between employer		,	,	
contributions and proportionate share of contributions		_	30,825	
• •		04.500	30,023	
Employer contributions subsequent to measurement date	_	21,566		
	\$	63,905	36,298	
	_			
	_	202	.0	
		Deferred	Deferred	
		outflows of	inflows of	
	_	resources	resources	
Net difference between projected and actual earnings on				
pension plan investments	\$	10,259	_	

Changes of assumptions

Differences between expected and actual experience

Changes in proportion and differences between employer contributions and proportionate share of contributions

Employer contributions subsequent to measurement date

68 (Continued)

9,077

4,356

21,413 45,105 32,016

41,787

(A Component Unit of the State of Alabama)

Notes to Basic Financial Statements

September 30, 2021 and 2020

At September 30, 2021, approximately \$21,566,000 reported as deferred outflows of resources related to pensions resulting from University contributions subsequent to the measurement date will be recognized as a reduction of the net pension liability for the year ending September 30, 2022. Other amounts reported as deferred inflows of resources related to pensions will be recognized in pension expense as follows (in thousands):

Year ending September 30:	
2022	\$ (4,574)
2023	1,911
2024	5,529
2025	3,175
2026	
	\$ 6,041

(e) Actuarial Assumptions

The total pension liability as of September 30, 2021 and 2020 was determined by an actuarial valuation as of September 30, 2019 and 2018, using the following actuarial assumptions, applied to all periods included in the measurement:

	2021	2020
Inflation	2.75 %	2.75 %
Investment rate of return*	7.70	7.70
Projected salary increases	3.25-5.00	3.25-5.00

^{*} Net of pension plan investment expense

The actuarial assumptions used in the September 30, 2019 valuation were based on the results of an actuarial experience study for the period October 1, 2010 through September 30, 2015. Mortality rates for TRS were based on the RP-2000 White Collar Mortality Table projected to 2020 using scale BB and adjusted 115% for all ages for males and 112% for females. The rates for disabled mortality were based on the RP-2000 Disabled Mortality Table projected to 2020 using Scale BB and adjusted 105% for males and 120% for females.

The long-term expected rate of return on pension plan investments was determined using a log-normal distribution analysis in which best-estimate ranges of expected future real rates of return (expected returns, net of pension plan investment expense and inflation) are developed for each major asset class. These ranges are combined to produce the long-term expected rate of return by weighting the expected future real rates of return by the target asset allocation percentage and by adding expected

(A Component Unit of the State of Alabama)

Notes to Basic Financial Statements September 30, 2021 and 2020

inflation. The target asset allocation and best estimates of geometric real rates of return for each major asset class are as follows:

	2021		
	Target allocation	Long-term expected rate of return*	
Fixed income	17.0 %	4.4 %	
U.S. large stocks	32.0	8.0	
U.S. mid stocks	9.0	10.0	
U.S. small stocks	4.0	11.0	
International developed market stocks	12.0	9.5	
International emerging market stocks	3.0	11.0	
Alternatives	10.0	10.1	
Real estate	10.0	7.5	
Cash equivalents	3.0	1.5	
	100.0 %		

^{*} Includes assumed rate of inflation of 2.50%

(f) Discount Rate

The discount rate used to measure the total pension liability as of both September 30, 2021 and 2020 was 7.70%. The projection of cash flows used to determine the discount rate assumed that plan member contributions will be made at the current contribution rate and that the employer contributions will be made at rates equal to the difference between actuarially determined contribution rates and the member rate. Based on those assumptions, the pension plan's fiduciary net position was projected to be available to make all projected future benefit payments of current plan members. Therefore, the long-term expected rate of return on pension plan investments was applied to all periods of projected benefit payments to determine the total pension liability.

(A Component Unit of the State of Alabama)

Notes to Basic Financial Statements

September 30, 2021 and 2020

(g) Sensitivity of the University's Proportionate Share of the Net Pension Liability to Changes in the Discount Rate

The following table presents the University's proportionate share of the net pension liability calculated using the discount rate of 7.70%, as well as what the University's proportionate share of the net pension liability would be if it were calculated using a discount rate that is 1-percentage point lower (6.70%) or 1-percentage point higher (8.70%) than the current rate (in thousands):

	_		2021	
	-	1% Decrease (6.70)%	Current rate (7.70)%	1% Increase (8.70)%
University's proportionate share of collective net pension liability	\$	421,064	315,591	226,348
			2020	
	-	1% Decrease (6.70)%	Current rate (7.70)%	1% Increase (8.70)%
University's proportionate share of collective net pension liability	\$	399,958	294,615	205,471

(h) Pension Plan Fiduciary Net Position

Detailed information about the pension plan's fiduciary net position is available in the separately issued RSA Comprehensive Annual Report for the fiscal year ended September 30, 2020 as well as prior year reports. The supporting actuarial information is included in the GASB Statement No. 68 Report for the TRS prepared as of September 30, 2020. The auditors' report dated April 23, 2021 on the total pension liability, total deferred outflows of resources, total deferred inflows of resources, and total pension expense for the sum of all participating entities as of September 30, 2020 along with supporting schedules is also available. The additional financial and actuarial information is available at www.rsa-al.gov.

(12) Other Employee Benefits

(a) Other Pension Plans

Certain employees of the University also participate in a defined contribution pension plan. The defined contribution pension plan covers certain academic and administrative employees, and participation by eligible employees is optional. The plan is administered by the University and the plan assets are held in annuity contracts and custodial accounts. The annuity contracts are with, and the custodial account assets are invested through investment options offered by, Teachers Insurance and Annuity Association – College Retirement Equities Fund (TIAA-CREF) and Variable Annuity Life Insurance Company (VALIC). Under this plan, contributions by eligible employees are matched equally by the University up to a maximum of 3% of current annual pay. The University contributed \$422,000 and

(A Component Unit of the State of Alabama)

Notes to Basic Financial Statements

September 30, 2021 and 2020

\$462,000 in 2021 and 2020, respectively, representing 190 and 197 employees for 2021 and 2020, respectively, participating in this Plan.

All employees of HCM working at least half time are eligible to participate in a defined contribution pension plan. The plan is administered by HCM and the plan assets are held in annuity contracts and custodial accounts. The annuity contracts are with, and the custodial account assets are invested through investment options offered by, TIAA-CREF and VALIC. Under this plan, contributions by eligible employees are matched equally by HCM up to a maximum of 5% of current annual pay. HCM contributed \$6,553,000 and \$5,544,000 in 2021 and 2020, respectively, representing 1,998 and 1,436 employees, respectively, participating in this plan. University employees as of September 30, 2010, who later transfer to HCM, are immediately vested in the plan. All other employees do not vest until they have held employment with HCM for thirty-six months; at which time they become 100% vested in the plan.

(b) Compensated Absences

Regular University employees accumulate vacation and sick leave and hospital and clinical employees accumulate paid time off. These are subject to maximum limitations, at varying rates depending upon their employee classification and length of service. Upon separation of employment, employees who were hired before January 1, 2012 are paid all unused accrued vacation at their regular rate of pay up to a maximum of two times their annual accumulation rate. Employees hired after January 1, 2012 are not eligible for payment of unused accrued vacation or PTO hours upon separation of employment. The accompanying statements of net position include accruals for vacation pay and paid time off of approximately \$12,644,000 and \$12,962,000 at September 30, 2021 and 2020, respectively. The accrual is included in other long-term liabilities (and current portion thereof) in the accompanying financial statements. No accrual is recognized for sick leave benefits since no terminal cash benefit is available to employees for accumulated sick leave.

(13) Other Postemployment Benefit Plans

Retirees of the University are covered by the Public Education Employees Health Insurance Plan (PEEHIP), which is a cost sharing multiple-employer defined benefit OPEB plan administered by the TRS.

(a) Plan Description

The Alabama Retiree Health Care Funding Act of 2007 authorized and directed the Public Education Employees Health Insurance Board (Board) to create an irrevocable trust to fund postemployment healthcare benefits to retirees participating in PEEHIP. Active and retiree health insurance benefits are paid through the PEEHIP. The PEEHIP was established in 1983 pursuant to the provisions of the Code of Alabama 1975, Title 16, Chapter 25A to provide a uniform plan of health insurance for active and retired employees of state and local educational institutions and to fund benefits related to the plan. The responsibility for the general administration and operation of the PEEHIP is vested in its Board, which consists of 15 trustees. Title 16-Chapter 25 of the code of Alabama grants the authority to establish and amend the benefit terms to the PEEHIP Board. GASB Statement No. 75, Accounting and Financial Reporting for Postemployment Benefits Other Than Pensions, requires the reporting of the net OPEB liability and the OPEB expense in the financial statements as well as enhanced financial statements note disclosures.

(A Component Unit of the State of Alabama)

Notes to Basic Financial Statements

September 30, 2021 and 2020

(b) Benefits Provided

PEEHIP offers a basic hospital medical plan to active members and non-Medicare eligible retirees or active employees and non-Medicare eligible retirees who do not have Medicare eligible dependents can enroll in a health maintenance organization (HMO). In addition to or in lieu of the basic hospital medical plan or HMO, the PEEHIP offers four optional plans: Hospital Indemnity, Cancer, Dental, and Vision. Also, PEEHIP members (only active and non-Medicare eligible) may elect the Supplemental Plan as their hospital medical coverage instead of the PEEHIP Hospital Medical Plan. This Supplemental Plan provides secondary benefits to the member's primary plan provided by another employer.

Effective January 1, 2017, Medicare eligible members and Medicare eligible dependents who are covered on a retiree contract were enrolled in the United Healthcare Group Medicare Advantage plan for PEEHIP retirees. The Medicare Advantage Prescription Drug (MAPD) plan is fully insured by United Healthcare and members are able to have all of their Medicare Part A, Part B, and Part D in one convenient plan.

(c) Contributions

The employer contribution to the health insurance premium is set forth by the Board annually.

Total employer contributions to the OPEB plan from the University were \$6,868,000 and \$7,947,000 for the years ended September 30, 2021 and 2020, respectively.

(d) OPEB Liabilities, OPEB Expenses, Deferred Outflows of Resources and Deferred Inflows of Resources Related to OPEB

At September 30, 2021 and 2020, the University reported a liability of \$260,646,000 and \$103,288,000, respectively, for its proportionate share of the net OPEB liability. At September 30, 2021, the net OPEB liability was measured as of September 30, 2020 and the total OPEB liability used to calculate the net OPEB liability was determined by an actuarial valuation as of September 30, 2019. The University's proportion of the net OPEB liability was based on a projection of the University's long-term share of contributions to the OPEB plan relative to the projected contributions of all participating employers, actuarially determined. At the measurement date of September 30, 2020, the University's proportion of contributions to the OPEB plan was 4.0162100%, which was an increase of 1.2784930% from its proportion measured as of September 30, 2019 of 2.7377170%.

For the years ended September 30, 2021 and 2020, the University recognized OPEB expense of approximately \$7,208,000 and \$(11,830,000), respectively, which is included in salaries and benefits on the statements of revenues, expenses, and changes in net position.

(A Component Unit of the State of Alabama)

Notes to Basic Financial Statements September 30, 2021 and 2020

At September 30, 2021 and 2020, the University reported deferred outflows of resources and deferred inflows of resources related to OPEB from the following sources (in thousands):

		2021		
	_	Deferred outflows of resources	Deferred inflows of resources	
Net difference between projected and actual earnings on				
OPEB plan investments	\$	_	11	
Differences between expected and actual experience		6,610	93,709	
Changes of assumptions		91,042	48,400	
Changes in proportion and differences between employer				
contributions and proportionate share of contributions		99,698	36,524	
Employer contributions subsequent to the measurement date	_	6,868		
	\$_	204,218	178,644	

	_	2020		
	-	Deferred outflows of resources	Deferred inflows of resources	
Net difference between projected and actual earnings on				
OPEB plan investments	\$	213	_	
Differences between expected and actual experience		3,420	79,197	
Changes of assumptions		4,938	42,782	
Changes in proportion and differences between employer				
contributions and proportionate share of contributions		20,208	46,198	
Employer contributions subsequent to the measurement date	_	7,947		
	\$	36,726	168,177	

At September 30, 2021, approximately \$6,868,000 reported as deferred outflows of resources related to OPEB resulting from University contributions subsequent to the measurement date will be recognized as a reduction of the net OPEB liability in the year ended September 30, 2022. Other

(A Component Unit of the State of Alabama)

Notes to Basic Financial Statements September 30, 2021 and 2020

amounts reported as deferred inflows of resources related to OPEB will be recognized in OPEB expense as follows (in thousands):

Year ending September 30:	
2022	\$ (6,239)
2023	(5,842)
2024	(5,955)
2025	(5,633)
2026	25,125
Thereafter	 17,249
	\$ 18,705

(e) Actuarial Assumptions

The total OPEB liability as of September 30, 2021 and 2020 was determined by an actuarial valuation performed as of September 30, 2019 and 2018, respectively, using the following actuarial assumptions, applied to all periods included in the measurement:

	2021	2020
Inflation	2.75 %	2.75 %
Projected salary increases*	3.25%-5.00%	3.25%-5.00%
Long-term investment rate of return**	7.25 %	7.25 %
Municipal bond index rate at the measurement date	2.25	3.00
Projected year for fiduciary net position to be depleted	2040	2055
Single equivalent interest rate at the measurement date	3.05 %	5.50 %
Healthcare cost trend rate		
Pre-medicare eligible	6.75 %	6.75 %
Medicare eligible	***	***
Ultimate trend rate		
Pre-medicare eligible	4.75 %	4.75 %
Medicare eligible	4.75 %	4.75 %
Year of ultimate trend rate		
Pre-medicare eligible	2027	2026
Medicare eligible	2024	2024

^{*} Includes 3% wage inflation

^{**} Compounded annually, net of investment expense, and includes inflation

^{***} Initial medicare claims are set based on scheduled increases through plan year 2022

(A Component Unit of the State of Alabama)

Notes to Basic Financial Statements

September 30, 2021 and 2020

Rates of mortality for the period after service retirement are according to the RP-2000 White Collar Mortality Table projected to 2020 using scale BB and adjusted 115% for all ages for males and 112% for ages 78 and over for females. The rates of disabled mortality were based on the RP-2000 Disabled Mortality Table projected to 2020 using scale BB and adjusted 105% for males and 120% for females.

The decremental assumptions used in the valuation were selected based on the actuarial experience study prepared as of September 30, 2015, submitted to and adopted by the TRS on September 13, 2016. The remaining actuarial assumptions (e.g. initial per capita costs, health care cost trends, rate of plan participation, rates of plan election, etc.) of the total OPEB liability were based on the September 30, 2019 valuation.

The target asset allocation and best estimates of expected geometric real rates of return for each major asset class are summarized in the following table:

	2021		
	Target allocation	Long-term expected real rate of return*	
Fixed income	30 %	4.40 %	
U.S. large stocks	38	8.00	
U.S. mid stocks	8	10.00	
U.S. small stocks	4	11.00	
International developed market stocks	15	9.50	
Cash	5	1.50	
	100 %		

^{*} Geometric mean, includes 2.5% inflation

(f) Discount Rate

The discount rate used to measure the total OPEB liability at September 30, 2020 and 2019 was 3.05% and 5.50%, respectively. The projection of cash flows used to determine the discount rate assumed that plan contributions will be made at the current contribution rates. Each year, the State specifies the monthly employer rate that participating employers must contribute for each active employee. Approximately 24.245% of the employer contributions were used to assist in funding retiree benefit payments in 2019. 14.802% of the employer contributions were used to assist in funding retiree benefit payments in 2020. It is assumed that the 14.802% will increase at the same rate as expected benefit payments for the closed group until reaching an employer rate of 20.000%, at which point this amount will increase by 1.00% in subsequent years. The long-term expected rate of return on OPEB plan investments will be determined based on the allocation by the asset class and by the mean and variance of real returns. The discount rate determination will use a municipal bond rate to the extent the trust is projected to run out of money before all benefits are paid. Therefore, the projected future benefit

(A Component Unit of the State of Alabama)

Notes to Basic Financial Statements

September 30, 2021 and 2020

payments for all current plan members were projected through 2118. The long-term rate of return is used until the assets are expected to be depleted in 2040, after which the municipal bond rate is used.

(g) Sensitivity of the University's Proportionate Share of the Net OPEB Liability to Changes in the Health Care Cost Trend Rates and Discount Rates

The following table presents the University's proportionate share of the net OPEB liability calculated using the health care cost trend rate of 4.75%, as well as what the net OPEB liability would be if calculated using 1-percentage point lower 3.75% or 1-percentage point higher 5.75% than the current rate (in thousands):

	_	2021				
	_	1% Decrease (3.75)%	Current rate (4.75)%	1% Increase (5.75)%		
University's proportionate share of						
collective net OPEB liability	\$	206,042	260,646	331,723		

The following table presents the University's proportionate share of the net OPEB liability calculated using the discount rate of 3.05%, as well as what the net OPEB liability would be if calculated using 1-percentage point lower 2.05% or 1-percentage point higher 4.05% than the current rate (in thousands):

	_		2021	
	_	1% Decrease (2.05)%	Current rate (3.05)%	1% Increase (4.05)%
University's proportionate share of				
collective net OPEB liability	\$	319,696	260,646	213,748

(h) OPEB Plan Fiduciary Net Position

Detailed information about the OPEB plan's fiduciary net position is available in the Alabama Retired Education Employees' Health Care Trust's financial statements for the fiscal year ended September 30, 2020 and 2019. The supporting actuarial information is included in the GASB Statement No. 74 Report for PEEHIP prepared as of September 30, 2020 and 2019. Additional financial and actuarial information is available at www.rsa-al.gov.

(14) Risk Management

The University, HCM, SAMSF and HCA participate in the PLTF and the University, HCM, SAMSF, the Corporation and HCA participate in the GLTF. An independent trustee administers both funds. These trust funds are revocable and use contributions by the University and HCA, together with earnings thereon, to pay liabilities arising from the performance of its employees, trustees and other individuals acting on behalf of the University. Any risk related to the payment of claims is the responsibility of the PLTF and GLTF. If

(A Component Unit of the State of Alabama)

Notes to Basic Financial Statements

September 30, 2021 and 2020

the trust funds are ever terminated, appropriate provision for payment of related claims will be made and any remaining balance may be distributed to the participating entities in proportion to contributions made.

As discussed in note 1, the PLTF and GLTF are blended component units of the University, and as such are included in the financial statements of the University for the years ended September 30, 2021 and 2020. Claims and expenses are reported when it is probable that a loss has occurred and the amount of the loss can be reasonably estimated. Those losses include an estimate of claims that have been incurred but not reported and the future costs of handling claims. These liabilities are generally based on actuarial valuations and are reported at their present value.

The University, HCM and HCA each participate in a separate self-insured health plan administered by unaffiliated entities. Administrative fees paid by the University for such services were approximately \$2,767,000 and \$2,560,000 in 2021 and 2020, respectively. Contributions by the University and its employees, together with earnings thereon, are used to pay liabilities arising from healthcare claims. It is the opinion of University administration that plan assets are sufficient to meet future plan obligations.

The changes in the total self-insurance liabilities for the years ended September 30, 2021 and 2020 for the PLTF, GLTF and health plan are summarized as follows (in thousands):

	 2021	2020
Balance, beginning of year	\$ 39,995	39,400
Liabilities incurred and other additions	98,027	101,204
Claims, administrative fees paid and other reductions	 (96,412)	(100,609)
Balance, end of year	\$ 41,610	39,995

These amounts are included in other long-term liabilities (and current portion thereof) and in accounts payable and accrued liabilities in the accompanying statements of net position.

(15) Other Related Parties and Related-Party Transactions

SAMSF is a not-for-profit corporation that exists for the purpose of promoting education and research at the University. At September 30, 2021, SAMSF had total assets of \$10,684,000, net assets of \$9,673,000, and total revenues of \$1,750,000 for the year then ended. At September 30, 2020, SAMSF had total assets of \$10,662,000, net assets of \$9,515,000, and total revenues of \$1,345,000 for the year then ended. SAMSF reimburses the University for certain administrative expenses and other related support services. No such amounts were received for such expenses in 2021 and 2020.

(16) Commitments and Contingencies

(a) Grants and Contracts

At September 30, 2021 and 2020, the University had been awarded approximately \$80,663,000 and \$53,257,000, respectively, in grants and contracts for which resources had not been received and for which reimbursable expenditures had not been made for the purposes specified. These awards, which represent commitments of sponsors to provide funds for research or training projects, have not been

(A Component Unit of the State of Alabama)

Notes to Basic Financial Statements

September 30, 2021 and 2020

reflected in the accompanying basic financial statements, as the eligibility requirements of the awards have not been met. Advances are included in unrecognized revenues, and include amounts received from grant and contract sponsors which have not been expended under the terms of the agreements and, therefore, have not yet been included in revenues in the accompanying basic financial statements. Federal awards are subject to audit by federal agencies. The University's management believes any potential adjustment from such audits will not be material.

(b) Litigation

Various claims have been filed against the University alleging discriminatory employment practices and other matters. University administration and legal counsel are of the opinion the resolution of these matters will not have a material effect on the financial position or the statements of revenues, expenses, and changes in net position of the University.

(c) Rent Supplement Agreements

The University has entered into two irrevocable rent supplement agreements with the Corporation and a financial institution. The agreements require that, in the event the Corporation fails to maintain a debt service coverage ratio of one to one with respect to all of its outstanding indebtedness, the University will pay to the Corporation any and all rent amounts necessary to cause the Corporation's net operating income to be equal to the Corporation's annual debt service obligations (see note 6). As of September 30, 2021 and 2020, no amounts were payable pursuant to these agreements.

(d) USA Research and Technology Corporation Leases

The Corporation leases space in Building I to five tenants under operating leases. One lease has a 5-year initial term expiring in October 2023 with two 5 year renewal options. The second lease has a 5-year term expiring in April 2024 with no renewal option. The third lease has a 5-year term expiring in July 2024 with no renewal option. The fourth lease has a 5-year initial term expiring in August 2024 with one 5-year renewal option. The fifth lease has a 90-month initial term expiring in June 2025 with two 5-year renewal options.

Space in Buildings II and III is leased under operating leases to the University and various other tenants. The leases have remaining terms varying from month to month to seven years.

Under leases for Buildings I, II, and III, the Corporation must pay all operating expenses of the buildings, including utilities, janitorial, maintenance, and insurance. Tenants will reimburse the Corporation for such expenses only as the total expenses for a year increase over the total expenses for the base year of the lease (which generally is the first calendar year of the lease term). Under these leases, the Corporation must pay all operating expenses of the space, without reimbursement from tenants.

Space under lease to the University was 73,487 and 64,385 square feet at September 30, 2021 and 2020, respectively.

(A Component Unit of the State of Alabama)

Notes to Basic Financial Statements September 30, 2021 and 2020

The Corporation owns a building located on the premises of the USA University Hospital, which is leased to a single tenant. The Corporation paid for construction of the building shell and land improvements while the tenant paid for the cost of finishing the building's interior. The lease had a 10 year initial term, expiring in March 2020, with three 5 year renewal options. The lease was renewed for an additional 5 years, expiring in March 2025, with two 5-year renewal options. Under the lease, the tenant must also pay for utilities, taxes, insurance, and interior repairs and maintenance. The Corporation is responsible for repairs and maintenance to the exterior and HVAC system.

The Corporation, as lessor, had three ground leases in place at September 30, 2021. One lease is for a 40 year initial term expiring in October 2046 with 20 year, and 15 year renewal options. The second lease is for a 30 year initial term expiring in October 2036 with four 5 year renewal options. The third lease has a 38.5 year initial term expiring in September 2046 with 20 year and 15 year renewal options.

Minimum future rentals by fiscal year are as follows (in thousands):

2022	\$ 3,509
2023	2,674
2024	2,007
2025	1,193
2026	789
2027–2049	 6,570
Total	\$ 16,742

(17) Functional Expense Information

Operating expenses by functional classification for the years ended September 30, 2021 and 2020 are listed below (in thousands).

	2021	
Instruction \$	114,020	108,737
Research	30,068	31,558
Public service	8,320	7,009
Academic support	26,673	27,242
Student services	34,094	33,570
Institutional support	33,333	19,386
Operation and maintenance of plant	28,061	28,184
Scholarships	35,309	17,468
USA Health	614,610	523,020
Auxiliary enterprises	11,025	11,885
Depreciation and amortization	54,985	50,237
\$ _.	990,498	858,296

(A Component Unit of the State of Alabama)

Notes to Basic Financial Statements September 30, 2021 and 2020

(18) Blended Component Units

As more fully described in note 1, HCM, PLTF and GLTF are reported as blended component units. Required combining financial information of the aggregate blended component units as of and for the years ended September 30, 2021 and 2020 is presented below (in thousands):

		2021	2020
Current assets	\$	27,505	13,858
Noncurrent assets		59,708	50,775
Total assets		87,213	64,633
Current liabilities		46,765	27,869
Noncurrent liabilities		36,721	33,743
Total liabilities		83,486	61,612
Net position	\$	3,727	3,021
		2021	2020
Operating revenues	\$	275,779	224,850
Operating expenses	·	(284,620)	(228,936)
Operating loss		(8,841)	(4,086)
Nonoperating revenues		9,547	5,069
Nonoperating expenses			
Change in net position	\$	706	983

(19) Recently Issued Accounting Pronouncements

The GASB issued Statement No. 95, *Postponement of the Effective Dates of Certain Authoritative Guidance*, in May 2020. Statement 95 is effective immediately to provide temporary relief in light of the COVID-19 pandemic by postponing the effective dates of certain provisions of other GASB statements that are effective or scheduled to become effective for periods beginning after June 15, 2018. The effective date of the statements noted below have been adjusted to reflect the postponed effective date as allowed by Statement 95.

In June 2017, the GASB issued Statement No. 87, *Leases*, which will be effective for the University beginning with the fiscal year ending September 30, 2022. This statement establishes a single model for lease accounting whereby certain leases that were previously classified as operating leases will now be reported on the statements of net position.

(A Component Unit of the State of Alabama)

Notes to Basic Financial Statements

September 30, 2021 and 2020

In June 2018, the GASB issued Statement No. 89, *Accounting for Interest Cost Incurred before the End of a Construction Period*, which will be effective beginning with fiscal year September 30, 2022. This statement requires that interest cost incurred before the end of a construction period be recognized as an expense in the period in which the cost is incurred for financial statements prepared using the economic resources measurement focus.

In May 2019, the GASB issued Statement No. 91, *Conduit Debt Obligations*, which will be effective beginning with the fiscal year ending September 30, 2023. The objective of this statement is to clarify the definition of conduit debt obligations, establish that conduit debt is not a liability of the issuer, establish standards for reporting additional commitments and voluntary commitments extended by issuers and improve note disclosures.

In January 2020, the GASB issued Statement No. 92, *Omnibus 2020*. Effective for the fiscal year ending September 30, 2022, this statement adds clarifying language and implementation guidance for statements 73, 74, 84 and 87.

In March 2020, the GASB issued statement No. 93, Replacement of Interbank Offered Rates and Statement No. 94, Public-Private and Public-Public Partnerships and Availability Payment Arrangements. This statement, effective for periods ending after December 31, 2021, addresses financial reporting implications related to the replacement of LIBOR, which is expected to cease to exist in its current form at the end of 2021.

In May 2020, the GASB issued Statement No. 96 *Subscription Based Information Technology Arrangements* effective beginning with the fiscal year ending September 30, 2023 and Statement No. 97 *Certain Component Unit Criteria, and Accounting and Financial Reporting for Internal Revenue Code Section 457 Plans Deferred Compensation Plans – An Amendment of GASB Statements No. 14 and No. 84, and a Supersession of GASB Statement No. 32*, effective beginning with the fiscal year ending September 30, 2022. Statement No. 96 requires subscription-based information technology arrangements (SBITA) be recorded as both an intangible asset and a corresponding subscription liability, provides capitalization criteria for outlays related to non-subscription payments, and requires note disclosures for SBITA. The objective of Statement No. 97 is to improve consistency and comparability of reporting for those entities who rely on the government to perform the duties of a governing board in its absence, mitigate the costs of reporting for defined contribution plans, and improve relevance, consistency, and comparability of accounting and financial reporting of Section 457 plans that meet the definition of a pension plan.

In October 2021, the GASB issued statement No. 98, *The Annual Comprehensive Financial Report and its acronym ACFR*. This statement, effective for periods after December 15, 2021, replaces instances of *comprehensive annual financial report* and its acronym in generally accepted accounting principles for state and local governments. This Statement was developed in response to concerns raised by stakeholders that the common pronunciation of the acronym for comprehensive annual financial report sounds like a profoundly objectionable racial slur. This Statement's introduction of the new term is founded on a commitment to promoting inclusiveness.

The effect of the implementation of GASB Statement Nos. 87, 89, 91, 92, 96 and 97 on the University has not yet been determined. Statements 93, 94 and 98 will not impact the University.

(A Component Unit of the State of Alabama)

Notes to Basic Financial Statements

September 30, 2021 and 2020

(20) COVID-19 Pandemic

COVID-19, a respiratory disease caused by a novel strain of the coronavirus, has spread around the world, including the State of Alabama. The Centers for Disease Control confirmed the spread of the disease to the United States in February 2020 and the World Health Organization declared the COVID-19 outbreak a pandemic in March 2020.

As a result of the pandemic, most higher education institutions, including the University, moved the delivery of all instruction to an on-line format in March 2020 and required that students, where possible, vacate on-campus residence halls. This had an adverse effect on the operations of the University due to the pro-rata refund of housing and dining fees and incremental costs incurred as a result of having to convert all instruction to an on-line format. All instruction for the May and summer terms was delivered online and residence calls remained largely closed. The University returned to a modified in-person delivery of education for the 2020 fall semester, although residence halls reopened at a lower occupancy level. For the 2021 fall semester, the University returned to normal operations and residence hall capacities returned to a near-normal level. Management is unable to predict the future impact of the pandemic on the University's operations.

Government orders suspending elective surgical and other procedures have had an adverse effect on the operations of healthcare providers, including USA Health, primarily due to reduction in overall patient volumes. Patient volumes and revenues experienced gradual improvement beginning in July 2020 and are now at normal levels. Management is unable to predict the future impact of the pandemic on USA Health's operations.

The Federal Coronavirus Aid, Relief, and Economic Security (CARES) Act was signed into law on March 27, 2020 and is designed to provide economic relief to Higher Education Institutions and other entities for a number of situations including the provision of direct financial support for students in need, reimbursement for the costs incurred as a result of moving instruction online, to provide relief funds for healthcare providers for purposes of covering costs incurred and lost revenues due to the pandemic. As of September 30, 2021, the University (including USA Health) has been awarded \$93,064,000 in CARES Act, and other funding from federal and state sources for COVID-19 relief. Of this amount \$68,749,000 was awarded during the year ended September 30, 2021 and \$24,315,000 was awarded during the year ended September 30, 2020. Of the total amounts awarded \$58,249,000 and \$11,350,000 have been recognized as nonoperating revenue in the statements of revenues, expenses, and changes in net position for the years ended September 30, 2021 and 2020, respectively.

(A Component Unit of the State of Alabama)

Notes to Basic Financial Statements

September 30, 2021 and 2020

Additionally, as part of the CARES Act, the Centers for Medicare and Medicaid Services (CMS) expanded the existing Accelerated and Advance Payments Program (MAAPS) to a broader group of healthcare providers. Accelerated or advance payments under the MAPPS program is intended to provide necessary funds when there is a disruption in claims submissions and processing for a healthcare provider. CMS can also offer these payments in circumstances such as a national emergency or natural disasters in order to accelerate cash flow to impacted healthcare providers. Beginning in April 2021, CMS began recouping the advanced payments by reducing the amount due to USA Health for Medicare and Medicaid services provided. CMS will reduce the remittances by 25% for the first 11 months and increase this percentage for the next six months if there is still a balance in advanced funds. The balance of the advanced payments are \$27,682,000 and \$35,156,000 as of September 30, 2021 and 2020, respectively and are reflected as unrecognized revenues in the accompanying 2021 and 2020 statements of net position.

The University's (including USA Health's) pandemic response plan has multiple facets and continues to evolve as the pandemic unfolds. Management has taken precautionary steps to enhance operational and financial flexibility and to react to the risks the COVID-19 pandemic presents to operations, including the following:

- Established a campus wide contact tracing office to minimize the spread of the virus and therefore minimizing the financial impact on the University.
- Established a campus-wide reopening committee, now known as the Covid-19 Response Team, to address COVID issues related to the reopening of campus, the return of employees and students to an in-person environment, and the on-going monitoring of the impact of Covid-19 on the University community.
- As part of campus reopening, the student housing model was revised to provide a safer environment for residential students. This was accomplished by increasing the number of single occupant rooms and creating a quarantine facility within housing for students that become COVID positive.
- Implemented a temporary 4.50% pay reduction in lieu of a one-day per month unpaid furlough for most campus employees from May through August of 2020. This unpaid furlough plan ultimately ended and funds were returned to employees due to positive financial results for the University.
- Proactively permanently eliminated certain positions, mostly unfilled, in academic and administrative areas.

Management believes the extent of the COVID-19 pandemic's adverse impact on operating results and financial condition has been and will continue to be driven by many factors, most of which are beyond the University's control and ability to forecast. Such factors include, but are not limited to, the scope and duration of stay-at-home practices and business closures and restrictions, government-imposed or recommended suspensions of elective procedures, continued declines in patient volumes for indeterminable length of time, incremental expenses required for supplies and personal protective equipment, and changes in professional and general liability exposures. The potential for a negative impact on University enrollment is also uncertain. Increased infection rates in our city and region certainly have the ability to increase the impact of these factors. Because of these and other uncertainties, management cannot accurately estimate the length or severity of the impact of the pandemic on the University.

(A Component Unit of the State of Alabama)

Required Supplementary Information

Schedule of the University's Proportionate Share of the Net Pension Liability and Related Ratios (Unaudited)

Teachers' Retirement Plan of Alabama

September 30, 2021

(In thousands)

	2021	2020	2019	2018	2017
University's proportion of the net pension liability	2.55133	2.664536 %	2.843720 %	3.018313 %	3.108048 %
University's proportionate share of the net pension liability University's covered-employee payroll	\$ 315,5 184,9	· , · · ·	282,739 190,559	296,654 191,520	336,477 200,464
University's proportionate share of the net pension liability as a percentage of its covered-employee payroll	170.6) % 161.99 %	148.37 %	154.89 %	167.85 %
Plan fiduciary net position as a percentage of the total pension liability	67.7	2 % 69.85 %	72.29 %	71.50 %	67.93 %

Schedule is intended to show information for 10 years. Additional years will be displayed as they become available.

(A Component Unit of the State of Alabama)

Required Supplementary Information

Schedule of the University's Pension Contributions (Unaudited)

Teachers' Retirement Plan of Alabama

September 30, 2021

(In thousands)

		2021	2020	2019	2018	2017
Contractually required contribution	\$	21,566	21,413	22,481	22,262	23,664
Contributions in relation to the contractually required contribution	_	21,566	21,413	22,481	22,262	23,664
Contribution deficiency (excess)	\$		<u> </u>	<u> </u>	<u> </u>	
University's covered-employee payroll	\$	184,984	181,875	190,559	191,520	200,464
Contributions as a percentage of covered-employee payroll		11.66%	11.77%	11.80%	11.62%	11.80%

Schedule is intended to show information for 10 years.

Additional years will be displayed as they become available.

(A Component Unit of the State of Alabama)

Required Supplementary Information

Schedule of the University's Proportionate Share of the Net OPEB Liability and Related Ratios (Unaudited)

Alabama Retired Education Employees' Health Care Trust

September 30, 2021

(In thousands)

	 2021	2020	2019
University's proportion of the net OPEB liability	4.016210 %	2.737717 %	3.156420 %
University's proportionate share of the net OPEB liability University's covered-employee payroll	\$ 260,646 184,984	103,288 181,875	259,418 190,559
University's proportionate share of the net OPEB liability as a percentage of its covered-employee payroll	140.90 %	56.79 %	136.14 %
Plan fiduciary net position as a percentage of the total OPEB liability	19.80 %	28.14 %	14.81 %
Schedule is intended to show information for 10 years. Additional years will be displayed as they become available.			

(A Component Unit of the State of Alabama)

Required Supplementary Information

Schedule of the University's OPEB Contributions (Unaudited)

Alabama Retired Education Employees' Health Care Trust

September 30, 2021

(In thousands)

	_	2021	2020	2019
Contractually required contribution Contributions in relation to the contractually required contribution	\$	6,868 6,868	7,947 7,947	7,772 7,772
Contribution deficiency (excess)	\$	<u> </u>	<u> </u>	_
University's covered-employee payroll	\$	184,984	181,875	190,559
Contributions as a percentage of covered-employee payroll		3.71 %	4.37 %	4.08 %

Schedule is intended to show information for 10 years.

Additional years will be displayed as they become available.

(A Component Unit of the State of Alabama)

Notes to Required Supplementary Schedules (Unaudited)
September 30, 2021 and 2020

(1) Summary of Cost Sharing Pension Plan Provisions and Assumptions

Employees of the University of South Alabama are covered by a cost sharing multiple-employer defined benefit pension plan administered by the Teachers Retirement System (TRS) of the State of Alabama.

(a) Actuarial Assumptions

The total pension liability as of September 30, 2021 and 2020 was determined by an actuarial valuation as of September 30, 2019 and 2018, using the following actuarial assumptions, applied to all periods included in the measurement:

	2021	2020
Inflation	2.75 %	2.75 %
Investment rate of return*	7.70	7.70
Projected salary increases	3.25-5.00	3.25-5.00

^{*} Net of pension plan investment expense

The actuarial assumptions used in the September 30, 2019 valuation were based on the results of an actuarial experience study for the period October 1, 2010 through September 30, 2015. Mortality rates for TRS were based on the RP-2000 White Collar Mortality Table projected to 2020 using Scale BB and adjusted 115% for all ages for males and 112% for ages 78 and over for females. The rates of disabled mortality were based on the RP-2000 Disabled Mortality Table projected to 2020 using Scale BB and adjusted 105% for males and 120% for females.

The long-term expected rate of return on pension plan investments was determined using a log-normal distribution analysis in which best-estimate ranges of expected future real rates of return (expected returns, net of pension plan investment expense and inflation) are developed for each major asset class. These ranges are combined to produce the long-term expected rate of return by weighting the expected future real rates of return by the target asset allocation percentage and by adding expected inflation.

(b) Discount Rate

The discount rate used to measure the total pension liability as of both September 30, 2021 and 2020 was 7.70%. The projection of cash flows used to determine the discount rate assumed that plan member contributions will be made at the current contribution rate and that the employer contributions will be made at rates equal to the difference between actuarially determined contribution rates and the member rate. Based on those assumptions, the pension plan's fiduciary net position was projected to be available to make all projected future benefit payments of current plan members. Therefore, the long-term expected rate of return on pension plan investments was applied to all periods of projected benefit payments to determine the total pension liability.

(A Component Unit of the State of Alabama)

Notes to Required Supplementary Schedules (Unaudited)

September 30, 2021 and 2020

(2) Summary of OPEB Plan Provisions and Assumptions

Retirees of the University of South Alabama are covered by the Public Education Employees Health Insurance Plan (PEEHIP), which is a cost sharing multiple-employer defined benefit OPEB plan administered by the Teachers Retirement System (TRS) of the State of Alabama.

(a) Changes in Actuarial Assumptions

In 2019, the anticipated rates of participation, spouse coverage, and tobacco use were adjusted to more closely reflect actual experience.

(b) Recent Plan Changes

Beginning in plan year 2021, the Medicaid Advantage Prescription Drug plan premium rates exclude the ACA Health Insurer Fee which was repealed on December 20, 2019.

Effective January 1, 2017, Medicare eligible medical and prescription drug benefits are provided through the Medicare Advantage Prescription Drug plan.

The Health Plan is changed each year to reflect the ACA maximum annual out-of-pocket amounts.

(A Component Unit of the State of Alabama)

Notes to Required Supplementary Schedules (Unaudited)
September 30, 2021 and 2020

(a) Method and Assumptions Used in Calculations of Actuarially Determined Contributions

The actuarially determined contribution rates in the schedule of employer contributions are calculated as of September 30, 2017, three years prior to the end of the fiscal year in which contributions are reported. The following actuarial methods and assumptions were used to determine the most recent contribution rate reported in that schedule for the years ended September 30, 2021 and 2020:

	2021	2020
Actuarial cost method	Entry age normal	Entry age normal
Amortization method	Level percent of pay, closed	Level percent of pay
Remaining amortization period	24 years	25 years
Asset valuation method	Market value of assets	Market value of assets
Inflation	2.750%	2.875%
Health care cost trend rate:		
Pre-medicare eligible	7.00%	7.75%
Medicare eligible	5.00%	5.00%
Ultimate trend rate:		
Pre-medicare eligible	4.75%	5.00%
Medicare eligible	4.75%	5.00%
Year of ultimate trend rate	2026 for Pre-medicare eligible 2024 for Medicare eligible	2022 for Pre-medicare eligible 2018 for Medicare eligible
Investment rate of return	5.00%, including inflation	5.00%, including inflation